

The United Republic of Tanzania

HIGHLIGHTS FOR

THE FIRST QUARTER (JANUARY - MARCH)

GROSS DOMESTIC PRODUCT, 2017



National Bureau of Statistics Ministry of Finance and Planning July, 2017

1. Introduction

Gross Domestic Product (GDP) is measured as the value of goods and services produced by resident producers during a particular accounting period. Quarterly GDP is measured at short time intervals of three months namely First Quarter (January – March), Second Quarter (April – June), Third Quarter (July – September) and Fourth Quarter (October – December).

2. Key Findings

In 2017, the first Quarter Gross Domestic Product at current prices in absolute terms was TZS. 28.2 trillion compared to TZS. 25.8 trillion recorded in the corresponding quarter of 2016.

Meanwhile, the Gross Domestic Product at constant prices for the first quarter of 2017 in absolute terms was TZS. 12.7 trillion compared to TZS. 12.0 trillion for the similar quarter of 2016. The economy expanded at a growth rate of 5.7 percent in the first quarter of 2017 compared to a revised growth rate of 6.8 percent observed in the first quarter of 2016. However, the provisional growth rate for the first quarter 2016 was 5.5 percent.

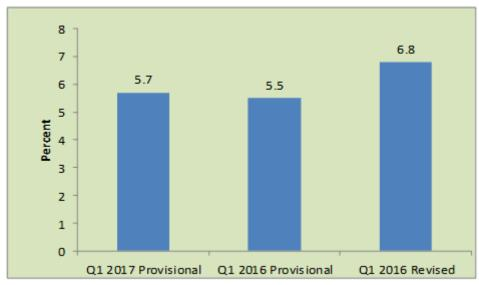


Chart 1: First Quarter (January - March) GDP Growth for 2017 and 2016

Source: NBS, 2017

During the period under review, Mining and Quarrying increased at the highest growth rate of 35.3 percent followed by Information and Communication (13.8 percent) and Construction (8.4 percent). Public Administration increased at a negative growth rates of 4.2 percent followed by Administrative and Support Services which increased at agrowth rate of 1.1 percent. Other activities with significant growth rates were Financial and Insurance (8.1 percent), Manufacturing (7.8 percent) and Trade and Repairs (6.8 percent).

However, economic activities that had significant contribution to the overall growth during the first quarter of 2017 were Mining and Quarrying with 18.5 percent, Construction 15.9 percent, Trade and Repairs 11.8 percent, Agriculture 10.6 and Information and Communication 10.5 percent.

3. Economic Growth in the East Africa Community Region

The economic performance in the East Africa Region during the reference period showed that, Kenya's economy expanded by 4.7 percent compared to 5.3 percent in 2016. Rwanda's economy increased by 1.7 percent compared to 8.9 percent in 2016. Uganda's economy increased by 3.9 percent compared to a growth rate of 4.1 percent in 2016. Compiled GDP estimates for Burundi are not yet available.



Chart 2: First Quarter (January – March) Percentage Growth Rates for East Africa Countries, for Years 2013 – 2017

Source: East Africa National Statistical Offices, 2017

4. Economic Growth by Economic Activity

4.1 Agriculture

This activity includes the exploitation of vegetable and animal resources, engaging in growing of crops, raising and breeding of animals, harvesting of timber and other plants, animals or animal products from a farm or their natural habitats.

During the period of January to March, 2017, Agriculture activity increased at a growth rate of 2.6 percent compared to a growth of 2.7 percent registered in the corresponding quarter of 2016. The slow in growth rate was caused by non performing activities of forestry and fishing during the quarter.

4.1.1 Crops

The major crops covered include maize, paddy, sorghum/millet, other cereals, cassava, round potatoes, sweet potatoes, other roots and tubers, beans and other pulses, dried oil seeds, other vegetables, bananas, other fruit, cashew nuts, coffee, cotton, tea, tobacco and other food and cash crops.

The growth in the crop production increased at a growth rate of 3.0 percent in the first quarter of 2017 compared to a growth of 2.7 percent of the corresponding quarter of 2016. The increase in

growth rate was attributed to favorable rainfall received in some areas during the onset of long rain season.

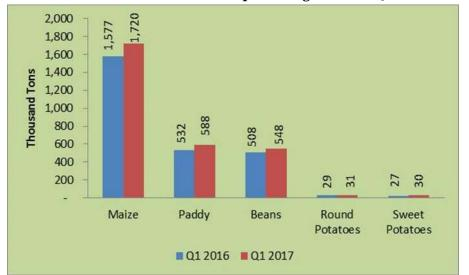


Chart 3: Production of Selected Crops During the First Quarter 2016 and 2017

Source: Ministry of Agriculture, Livestock and Fisheries, 2017

Major crops which contributed to such increase include maize which increased by 9.1 percent from 1,577 thousand tons in the first quarter of 2016 to 1,720 thousand tons in the similar quarter of 2017. Paddy harvested increased by 10.5 percent from 532 thousand tons in the first quarter of 2016 to 588 thousand tons in the first quarter of 2017. Beans increased by 7.9 percent from 508 thousand tons in 2016 to 548 thousand tons in the similar quarter of 2017. Round potato increased by 6.9 percent from 29 thousand tons in 2016 to 31 thousand tons in the similar quarter of 2017. Sweet potato increased by 11.1 percent from 27 thousand tons in 2016 to 30 thousand tons in the similar quarter of 2017.

4.1.2 Livestock

Livestock covers activities of rearing improved and indigenous cattle; goats; sheep; pigs; donkeys and horses; guinea pigs and rabbits; indigenous and commercial chicken; and other poultry.

Livestock activity increased at a growth rate of 2.7 percent in the first quarter of 2017 compared to 2.6 percent in the corresponding quarter of 2016. The growth was attributed to an increase in animals sold for slaughter and increase in animal products such as milk and skin and hides observed during the period under review.

4.1.3 Forestry and Logging

The activity covers production of timber, charcoal, fuel wood and Logs, twigs, faggots (bundle of branches) and non-wood forest products.

Forestry activity recorded a growth rate of 1.5 percent in the first quarter of 2017 compared to 4.3 percent registered in the similar quarter of 2016. The growth was attributed to the government intervention on the unsustainable harvest of forest products.

4.1.4 Fishing

The activity covers the harvest of fishery resources from marine or freshwater environments, with the goal of capturing fish, crustaceans and other marine products.

Fishing activity increased at a negative growth rate of 1.9 percent in the first quarter of 2017 compared to a growth rate of 1.2 percent registered in the corresponding quarter of 2016. The growth rate was caused by a decrease in fish catch during the period under review.

5.1 Mining and Quarrying

Mining and Quarrying includes the activities of extraction of minerals occurring naturally as solids (coal and ores), liquids (petroleum) or gases (natural gas). Extraction can be underground, on the surface mining or well operation. It also includes supplementary activities aimed at preparing the crude materials for marketing.

The activity registered a growth rate of 35.3 percent in the first quarter of 2017 compared to 6.5 percent recorded during a similar quarter of 2016. The growth was attributed to an increase in production of Tanzanite, salt, gold, copper and coal production. Significant production was observed in the production of lime and coal.

Table 1. Houded	ion of ociceted winterais Du	ing the renot of january - Mar	cii, 2010 and 2017
Mineral	Unit	2016	2017
Tanzanite	Kg.	2,744	3,309
Salt	Tons	37,248	50,438
Natural Gas	mmSFt ³	11,980	11,388
Gold	Kg.	10,596	10,698
Limestone	Tons	262,451	927,973
Silver	Kg.	4,162	3,488
Coal	Tons	38,704	128,685

Table 1: Production of Selected Minerals During the Period of January - March, 2016 and 2017

Source: Tanzania Petroleum Development Corporation and Ministry of Energy and Minerals, 2017

5.2 Manufacturing

Manufacturing activity comprises units engaged in the physical or chemical transformation of materials, substances, or components into new products. The materials, substances, or components transformed are raw materials that are products of agriculture, forestry, fishing, mining and quarrying as well as products of other manufacturing activities.

The activity recorded a growth rate of 7.8 percent in the first quarter of 2017 compared to 7.4 percent in the similar quarter of 2016. The increase in growth rate was mainly attributed to the production of cement; textile; printing and transport and machinery products.

5.3 Electricity

Electricity generation in the first quarter of 2017 increased at the same rate of 4.4 percent as it was in the corresponding quarter of 2016. The growth was attributed to an increase in power generation specifically from gas.

Total electricity generated increased from 1,752 million kWh in 2016 to 1,785 million kWh in 2017 equivalent to 1.9 percent increase. Meanwhile, electricity generated by TANESCO increased by 19.6 percent, and power generation by Songas increased by 8.1 percent. Power generated by IPTL and Other producers declined by 31.0 percent and 91.7 percent respectively.

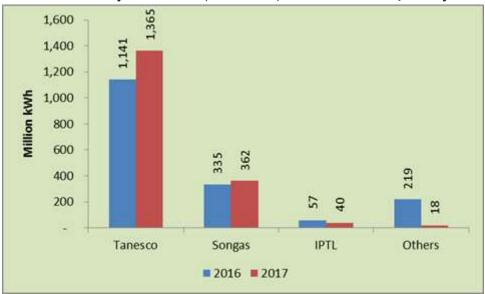


Chart 4: Electricity Generated (Mill. kWh) for the Period of January – March, 2016 and 2017

TANESCO generated 76.5 percent of the total electricity. The remaining 23.5 percent was generated by Independent Power Producers (IPP) which include small scale plants. Electricity generated from gas was significant as it contributed 62.6 percent of the total electricity generated during the reference period.

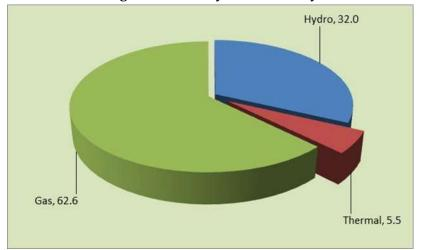


Chart 5: Percentage of Electricity Generated by Source for the Period of January - March, 2017

Source: TANESCO, 2017

5.4 Water Supply

The activity includes collection and purification of water for water supply purposes, desalting sea water to produce water as a principal product of interest and collection of water direct from wells for use by water supply companies or used on own account in Agriculture or households. It also includes water distribution activities.

During the period, the quantity of water supplied increased to 55 million cubic meters in 2017 from 54 million cubic meters supplied in the similar quarter of 2016.

Source: TANESCO, 2017

The activity increased at a growth rate of 2.0 percent in the first quarter of 2017 compared to a negative growth of 2.5 percent in the corresponding quarter of 2016. The growth was attributed to improved water supply infrastructure.

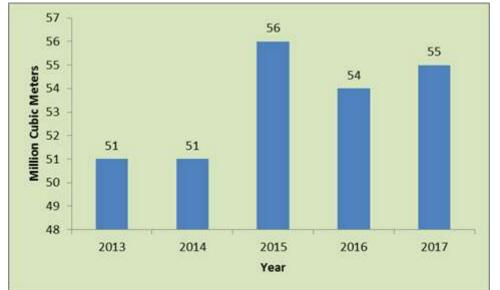


Chart 6: Quantity of Water Produced for the Period January - March, 2013 - 2017

Source: EWURA, 2017

5.5 Construction

The activity includes general construction and specialized construction activities for buildings and civil engineering works.

The activity recorded a growth rate of 8.4 percent in first quarter of 2017 compared to 8.9 percent recorded in the corresponding quarter of 2016. The growth rate was attributed to a work in progress of projects during the period. Projects that contributed to the growth include the on going TAZARA intersection bridge, Dodoma – Babati Road, Msimba – Ruaha – Mbuyuni – Mafinga Road and Airports expansion projects for Mwanza. However, cement produced which is an input in the construction sector increased in the first quarter of 2017 to 1,142,188 tons from 690,640 tons produced in the corresponding period in 2016.

5.6 Trade and Repair

The activity includes wholesale and retail sale (sale without transformation) of any type of goods, and rendering services incidental to the sale of merchandise. It also includes repair of motor vehicles and installation and repair of personal and household goods.

The activity recorded a growth rate of 6.8 percent in the first quarter of 2017 compared to 5.8 percent registered in the corresponding quarter of 2016. The growth was attributed to an increase of wholesale trade and retail trade from domestic production.

5.7 Transportation and Storage

This activity includes the provision of passenger or freight transport, whether scheduled or not, by rail, pipeline, road, water or air and associated activities such as cargo handling, storage etc. The activity also includes renting of transport equipment with driver or operator and postal and courier activities.

The activity registered a growth rate of 4.1 percent in the first quarter of 2017 compared to 7.9 percent registered in the first quarter of 2016. The the growth was attributed to a significant increase in number of passengers and cargo transported by rail and transportation of passengers by water. The number of passenger vehicles licenced in 2017 increased to 11,286 from 10,648 registered during the period in 2016.

Description	Unit	2016	2017
Pipelines	mmSFt3	11,980	11,388
Rail Passengers	Thousand	539	1,534
Water Transport passengers	Thousand	463	495
Rail Freight	Thousand Tons	56	105

Table No 7: Tangnoritation of Passongers and Freight During January March 201	
	a and 7007
Table No.2: Tansportation of Passengers and Freight During January - March, 2010	J anu 2017

Source: TRL and SUMATRA, 2017

5.8 Accommodation and Food Services

This activity includes the provision of short-stay accommodation for visitors and other travelers and the provision of complete meals and drinks fit for immediate consumption. The amount and type of supplementary services provided within this activity can vary widely.

Accommodation and Food Services registered a growth rate of 3.0 percent in the first quarter of 2017 compared to a negative growth rate of 1.3 percent in the corresponding quarter of 2016. The growth was attributed to an increase of international and domestic tourist arrivals. International arrivals increased from 114,340 in 2016 to 131,782 in 2017 during the period under review.

5.9 Information and Communication

The industry covers publishing activities, motion picture, video and television programming production, sound recording and music publishing, programming and broadcasting activities.

The activity registered a growth rate of 13.8 percent in the first quarter of 2017 compared to 13.3 percent of the similar quarter of 2016. The increase in growth rate was attributed to an increase in airtime used and data transmission services provided by Telecommunication companies and Information Technology services provided during the reference period.

5.10 Financial Intermediation & Insurance

The industry covers financial service activities except insurance and pension funding, insurance, reinsurance and pension funding except compulsory social security, and auxiliary to financial service and insurance activities.

The activity registered a growth rate of 8.1 percent in the first quarter of 2017 compared to 13.5 percent registered in the first quarter of 2016. The levels of deposits increased from TZS. 17.6

trillion in the first quarter of 2016 to TZS. 18.2 trillion in the corresponding quarter of 2017; Lending slightly increased from TZS. 15.6 trillion in the first quarter of 2016 to TZS. 16.0 trillion in the similar quarter of 2017 as well as services provided by insurance companies during the period.

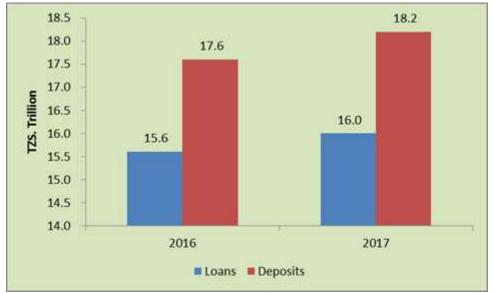


Chart 7: Deposits and Loans Levels for January – March, 2016 and 2017

5.11 Real Estate

This activity includes selling or buying real estate, renting real estate, providing other real estate services such as appraising real estate. Activities in this industry may be carried out on own or leased property and may be done on a fee or contract basis. It also include building of structures, combined with maintaining ownership or leasing of such structures.

The activity recorded the same growth rate of 2.3 percent in the first quarter of 2017 as it was in the corresponding quarter of 2016. The growth rate was attributed to an increase in urban population that demand houses for renting.

5.12 Professional, Scientific and Technical Activities

This activity includes specialized professional, scientific and technical activities. These activities require a high degree of training, and make specialized knowledge and skills available to users.

This involves legal and accounting; activities of head offices; management consultancy; architectural and engineering; technical testing and analysis; scientific research and development; advertising and market research; other professional; scientific and technical and veterinary activities.

The activity increased at a growth rate of 1.9 percent in the first quarter of 2017 compared to a growth rate of 6.0 percent registerd in the corresponding quarter of 2016. The slowdown in growth rate was attributed to a slight increase in other professional, legal and accounting services provided during the period of January to March, 2017.

Source: Bank of Tanzania, 2017

5.13 Administrative and Support Services

The activity includes a variety of services that support general business operations. Administrative and support services involves rental and leasing; employment; travel agency; tour operator; reservation service and related; security and investigation; services to buildings and landscape; office administrative; office support and other business support activities.

The activity has registered a growth rate of 1.1 percent in the first quarter of 2017 compared to a negative growth rate of 2.6 percent registered in the similar quarter of 2016. The slowdown in growth rate was due to a slight performance of travel agent and tour operators' activities and rental and leasing activities.

5.14 Public Administration and Defence

The activity includes the enactment and judicial interpretation of laws, legislative activities, taxation, national defence, public order and safety, immigration services, foreign aids and the administration of government programs. This activity also includes compulsory social security activities.

The activity recorded a negative growth rate of 4.2 percent in 2017 compared to a growth rate of 23.9 percent recorded in the corresponding period of 2016. The growth was caused by the firing of some civil servants found to have submitted fake certificates during their engagement in the civil service.

5.15 Education

This activity includes provision of education in all levels both by public and private education providers. During the periof of January to March 2017, the activity registered a growth rate of 5.2 percent compared to 8.6 percent observed in the similar quarter of 2016. The growth rate was attributed to an expansion in enrolment of both primary and secondary school pupils.

5.16 Human Health and Social Services

The industry includes the provision of health and social work activities such as health care provided by trained medical professionals in hospitals and other facilities and other residential care activities.

The growth of this activity increased to 5.4 percent in the first quarter of 2017 from 5.3 percent registered in the corresponding quarter of 2016. The growth was attributed to the improved health services provided by both public and private health facilities in the country during the period under review.

5.17 Other Services Activities

This Industry includes the activities of membership organizations, the repair of computers, personal, household goods and a variety of personal service activities not covered elsewhere in the classification. It also includes Arts, Entretainment and Recreation and Actitivities of Householda as employers.

The activity registered the growth rate of 6.4 percent in the first quarter of 2017 as it was in the similar quarter of 2016. The growth rate was attributed to an increase in the need of services by urban population and personal service activities.

6. Conclusion

During the first quarter of 2017, the economy expanded 5.7 percent compared to a revised growth rate of 6.8 percent registered in the corresponding period of 2016. The fastest growing activity was observed in Mining and Quarrying (35.3 percent); Information and Communication (13.8 percent) and Construction (8.4 percent).

		luct by activity a – Tshs million										
Year	Quar- ter	Agriculture	Mining and quarrying	Manufac- turing	Electricity	Water	Construc- tion	Trade and Repair	Accommodation & restaurant	Transport and storage	Information and communication	Financial & insurance
2005		6,854,441	991,891	1,554,874	214,651	254,252	1,569,877	2,140,837	445,821	1,412,913	499,923	521,423
2006		7,015,537	856,307	1,686,027	195,942	259,762	1,871,175	2,343,062	461,199	1,541,551	522,575	621,071
2007		7,181,357	935,412	1,880,032	232,622	240,898	2,117,074	2,645,347	481,997	1,572,854	615,066	756,075
2008		7,720,033	843,949	2,094,035	251,361	246,507	2,323,320	2,817,146	497,897	1,601,242	688,106	898,007
2009		8,113,750	1,001,653	2,192,207	262,100	257,755	2,235,648	2,893,444	502,992	1,712,475	871,411	1,062,921
2010		8,332,436	1,074,285	2,388,391	297,238	263,336	2,466,660	3,181,783	521,540	1,896,112	1,084,423	1,197,164
2011 2012		8,621,829 8,901,917	1,141,798 1,217,823	2,554,119 2,659,200	284,394 293,804	260,050 267,407	3,031,443 3,127,824	3,541,265 3,675,197	543,173 579,598	1,980,177 2,062,518	1,177,462 1,439,326	1,374,537 1,445,140
2012		9,186,731	1,264,845	2,831,400	332,080	274,507	3,584,477	3,839,852	595,724	2,314,221	1,631,263	1,534,231
2013		9,496,505	1,383,349	3,024,323	363,114	284,755	4,088,927	4,223,837	609,111	2,603,499	1,762,116	1,699,700
2015		9,717,923	1,508,923	3,222,077	384,299	285,001	4,773,882	4,552,479	622,966	2,810,370	1,974,819	1,900,297
2016		9,924,182	1,682,719	3,472,647	416,904	297,151	5,396,450	4,855,513	646,197	3,140,748	2,231,111	2,103,991
	1	1,949,755	242,973	373,896	52,237	63,335	378,164	545,865	110,055	323,548	111,082	109,330
2005	2	1,852,248	243,253	388,184	51,972	63,012	357,544	534,348	109,446	339,983	122,321	123,718
	3	1,496,675	249,368	395,861	52,815	64,158	407,100	531,007	113,304	372,911	131,616	140,597
	4	1,555,763	256,298	396,933	57,626	63,747	427,070	529,616	113,016	376,471	134,904	147,778
	1	1,989,465	209,432	414,884	49,080	62,785	393,304	591,810	113,123	384,390	115,366	144,177
0000	2	1,891,347	214,250	410,122	48,219	65,455	515,852	585,510	113,067	379,752	126,035	149,184
2006	3	1,513,095	220,418	428,435	48,860	66,227	539,251	589,218	116,972	391,945	136,158	160,123
	4	1,621,630	212,207	432,586	49,783	65,296	422,768	576,524	118,037	385,464	145,016	167,588
	1	2,016,472	224,830	452,060	55,450	59,261	524,943	676,337	116,899	367,200	134,166	176,465
2007	2	1,915,188	217,048	455,183	58,969	59,087	475,495	642,818	114,142	393,984	149,056	180,428
	3	1,570,280	248,933	479,281	57,780	61,832	513,347	656,353	127,656	407,555	160,017	192,811
	4	1,679,418	244,601	493,508	60,422	60,717	603,290	669,839	123,301	404,114	171,826	206,371
	1	2,190,772	214,072	496,685	60,854	59,816	532,435	683,395	122,902	396,807	164,738	215,189
	2	2,059,819	209,344	504,651	59,641	60,446	528,883	706,185	118,655	384,564	175,862	215,034
2008	3	1,684,388	222,701	552,022	61,836	62,784	738,155	706,022	129,063	405,912	180,744	229,781
	4	1,785,055	197,832	540,677	69,030	63,460	523,846	721,544	127,277	413,958	166,762	238,003
	1	2,318,931	237,220	526,676	62,634	64,204	525,950	725,175	122,232	416,137	210,828	258,467
2009	2	2,164,953	215,875	512,368	63,791	63,886	439,372	689,476	118,460	411,991	217,709	258,680
	3	1,776,546	271,890	580,104	66,369	65,036	597,526	731,407	132,041	420,261	224,704	267,741
	4	1,853,320	276,668	573,060	69,306	64,629	672,800	747,386	130,260	464,086	218,171	278,033
	1	2,394,085	251,980	586,720	67,201	63,671	514,291	781,389	125,901	465,146	254,624	276,086
	2	2,231,527	263,836	564,094	72,666	66,346	598,676	776,415	124,135	430,481	248,876	291,538
2010	3	1,804,649	273,380	630,599	78,863	67,123	658,987	787,794	137,349	473,099	261,958	307,175
	4	1,902,175	285,089	606,978	78,508	66,196	694,707	836,185	134,156	527,387	318,966	322,365
	1	2,467,773	278,595	622,020	70,325	62,893	686,636	857,567	130,605	513,838	252,722	331,577
2011	2	2,298,887	273,497	621,417	72,674	64,811	725,996	873,889	129,862	469,234	276,613	344,235
	3	1,883,830	299,696 290,010	659,510 651,171	67,474	65,332	805,925 812,886	887,954 921,855	142,663 140,043	535,987 461,118	306,145 341,982	349,879 348,845
	4	1,971,339	290,010	031,171	73,921	67,014	012,000	921,000	140,043	401,110	341,902	340,045
	1	2,554,717	299,575	644,172	65,894	64,538	737,795	936,096	136,256	535,745	340,049	350,414
0040	2	2,377,114	294,749	643,721	71,600	66,649	675,966	906,822	134,806	488,756	336,221	354,274
2012	3	1,939,945	312,618	684,004	75,929	68,985	835,376	900,338	156,463	534,530	378,168	365,472
	4	2,030,140	310,881	687,302	80,380	67,235	878,687	931,940	152,072	503,488	384,889	374,980
	1	2,647,897	280,573	673,407	76,454	65,227	795,294	954,119	145,186	602,357	348,979	371,193
2013	2	2,444,488	304,815	682,253	81,751	67,241	764,108	945,687	139,656	474,233	396,330	368,415
	<u>3</u> 4	1,976,280 2,118,066	323,060 356,397	754,908 720,832	83,765 90,110	64,246 77,793	971,592 1,053,485	960,388 979,658	155,894 154,987	637,938 599,693	409,927 476,027	390,143 404,481
		2,110,000	550,557	720,032	30,110	11,135	1,000,400	373,000	104,007	333,033	470,027	404,401
	1	2,745,607	335,939	728,555	89,809	65,702	965,378	1,055,335	150,154	690,955	408,493	412,719
0014	2	2,553,293	324,258	750,821	80,640	70,652	1,050,398	1,062,405	143,878	519,985	469,334	420,570
2014	3	2,060,629	339,767	802,505	94,792	72,397	964,937	1,081,514	156,256	722,429	462,662	429,589
	4	2,136,976	383,386	742,441	97,873	76,003	1,108,215	1,024,582	158,823	670,131	421,626	436,822
	1	2,780,677	337,813	800,465	99,319	70,693	1,189,013	1,132,737	148,718	791,045	460,591	460,205
2015	2	2,568,979	360,548	789,494	95,850	67,884	1,189,229	1,163,862	145,280	568,897	524,710	462,850
	3	2,122,105	367,051 443 512	819,295 812,822	93,711	72,450	1,134,980	1,141,609	165,963 163,006	770,906 679,521	524,697 464 821	485,142
	4	2,246,163	443,512	812,822	95,418	73,973	1,260,659	1,114,270	163,006	679,521	464,821	492,099
	1	2,856,310	359,736	859,566	103,661	68,956	1,294,765	1,197,919	146,808	853,294	521,917	522,516
2010	2	2,636,833	408,870	861,240	100,628	70,827	1,321,280	1,223,973	148,952	742,857	585,637	520,434
2016	3	2,162,887	405,080	856,102	102,596	82,988	1,368,911	1,208,743	175,020	849,465	597,027	521,206
	4	2,268,151	509,033	895,740	110,020	74,380	1,411,495	1,224,878	175,417	695,132	526,529	539,834
2017	1	2,929,358	486,728	926,333	108,221	70,354	1,403,971	1,278,937	151,217	887,856	593,821	564,586

2006			by activity shs million										
2006	r		admi-	Scientific & Technical	& Support		Education	Health		FISIM	at basic	Taxes on products	GDP at market prices
2007 2.179.164 319.007 779.566 150.17 320.208 439.100 240.458.37 339.002 240.458.37 339.002 240.458.37 339.002 240.558.08 2009 2.0027.552 481,177 778.566 1007.816 497.047 481.866 492.322 335.002 2444.055 2011 2.23.564 655.477 882.327 1.179.766 1.143.326 441.035 491.278 31.673.38 2012 2.435.640 655.477 882.327 1.179.766 1.200.766 698.166 491.278 31.673.38 43.63.020 2015 2.455.640 698.564 698.564 698.524 495.571 40.405.84 495.571 40.405.84 495.571 40.405.84 495.571 40.568.94 495.571 40.568.94 495.571 40.568.94 495.284 495.581 495.282 47.668.94 495.291 40.568.94 55.67.100 55.67.100 55.67.100 55.67.100 55.67.100 55.67.100 55.67.100 55.67.100 55.67.100 55.67.100			2,004,799		758,935	1,552,218	697,902	372,635	397,359	-240,213	22,259,746	1,343,348	23,582,244
2098 £.042.643 441.091 776.529 1.082.171 933.420 442.20 443.528 42.172.172.183.27 2010 1.082.079 605.510 1.071.076 1.082.540 613.980 513.980 451.977.64 52.81.0 84.91.81 1.087.364 413.980 410.97 617.483 64.072 617.86 51.981 51.673.68 52.91.0 52.81.0 84.923 1.171.976 1.143.921 1.171.976 1.143.921 614.923 644.923 53.462 62.92.25 63.16.8 34.460.08 54.960 54.970 54.960 54.970 54.960 54.970 54.960 54.970 54.970 54.970 54.970 54.970 54.970	-											1,390,011	24,681,311
2009 2017 2017 2017 2018 1017,118 497,047 498,188 1042,177 27,28,347 2010 2,283,194 665,547 896,287 17,97,078 1,443,385 641,085 641,085 641,085 641,085 641,085 641,085 641,085 641,085 344,025 57,615 656,181 609,052 656,181 609,052 656,181 609,052 656,181 609,052 656,181 609,052 656,181 609,052 656,181 609,052 656,081 609,052 650,000 43,181,642 656,181 609,052 650,000 43,181,642 656,110 656,181 609,052 650,000 43,181,642 656,110 656,	-			1	1							1,821,544	26,770,432
2010 1.0262.00 526.810 949.168 1.087.24 1.082.540 513.68 <th< td=""><td>-</td><td></td><td></td><td></td><td></td><td></td><td></td><td></td><td></td><td></td><td></td><td>1,909,825 2,153,392</td><td>28,260,633 29,781,719</td></th<>	-											1,909,825 2,153,392	28,260,633 29,781,719
2011 2.231.564 665.547 1882.377 1.7.41.26 1.143.38 541.03 540.63 560.16 561.16 367.365 2012 2.635.26 667.368 1.239.465 1.720.067 1.220.067 655.661 660.052 468.589 367.365 2014 2.225.380 664.305 1.337.556 1.869.77 1.420.657 746.657 662.244 4695.521 4.776.561 2016	-				+	+	+	+		+		2,234,499	31,675,504
2012	-											2,505,661	34,179,297
2014 2.228,183 664,930 1.313,818 1.286,972 1.344,167 709,310 664,184 602,524 4076,625 2016	_		2,435,459	617,853	1,104,372	1,754,126	1,228,099	602,632	576,516	-568,183	33,420,626	2,515,833	35,936,459
2016 2,854,132 699,556 1,475,562 1,498,782 1,42,639 724,629 629,624 400,654 43,516,899 2016 3,045,509 743,797 1,40,465 1,911,267 781,898 728,552 810,055 43,516,899 2005 2 447,055 62,048 1294,250 174,056 91,057 93,7329 174,056 91,057 93,87,329 174,056 91,057 99,843 45,287 5,473,09 2006 2 419,166 76,371 199,975 383,179 198,478 96,243 101,131 46,710 5,598,100 2006 3 667,618 779,187 229,613 394,724 198,859 103,629 100,242 76,249 5,798,100 2007 3 567,618 79,018 222,613 394,724 198,859 103,329 100,818 78,046 5,798,010 77,742,00 5,798,917 42,449 140,849 103,429 40,818 6,308,163 103,429 100,818 78,048 5	-											2,873,500	38,546,546
2016 3.045.808 743.797 1.040.965 1.912.659 1.941.076 781.589 729.525 .810.008 43.519.999 2005 1 472.755 562.068 124.510 385.932 174.956 91.005 775.40 55.240 5.642.999 2 497.055 55.446 199.875 387.320 174.996 91.821 97.440 55.240 5.642.990 2 449.0144 72.555 229.683 390.205 174.996 91.621 99.43 52.285 5.678.10 2 449.0156 72.551 239.6826 390.205 174.999 102.300 49.220 5.799.10 5.578.10 5.67.99.10 5.799.451 5.799.45 5.699.55 4.99.44 4.99.74 4.99.74 4.99.74	-											3,093,939	41,231,370
1 472.75 52.06 124.50 385.93 174.66 91.00 97.540 55.466 5612.73 2006 2 497.055 53.466 199.875 397.320 174.966 91.021 99.74 55.406 564.273 2006 4 490.134 72.555 229.638 390.205 174.989 39.247 101.131 66.710 5.528.310 2006 2 419.166 70.317 199.877 393.100 10.5621 102.300 69.228 5.909.590 2 419.166 70.317 199.877 39.4724 199.835 103.222 101.4815 73.2805 5.771.882 2007 1 559.937 70.820 163.719 397.475 204.411 106.899 107.399 .73.886 6.305.183 2007 2 539.233 70.596 121.144 401.122 27.393 111.971 112.053 111.848 74.253 6.067.694 2 539.431 114.999.2027 177.740	-											3,391,850 3,656,415	44,100,792 47,173,383
2005 2 497,065 83,466 199,875 397,329 174,056 91,821 998,746 55,840 54,425 2006 4 490,134 77,3555 220,636 399,205 174,896 99,243 101,131 46,710 5,568,310 2006 1 438,432 52,194 142,646 391,683 166,010 99,096 102,300 462,20 5,319,325 2006 3 567,618 79,918 229,913 394,724 199,835 100,242 776,260 5,799,90 2017 1 559,337 70,020 163,719 397,875 204,241 106,996 107,399 78,888 6,36,163 2017 1 559,337 70,220 163,719 397,875 204,241 106,996 107,399 78,888 6,326,193 2016 1 497,137 39,9433 204,241 108,996 106,314 42,459,41 11,332 48,846 6,227,940 2018 1 497,713	-		3,043,000	143,737	1,404,303	1,312,033	1,041,070	701,505	723,525	-010,003	43,510,303	3,030,413	47,173,303
3.3 544.825 57.086 229.913 388,753 1174.896 99.643 102.30 -06.710 55.563.10 2006 1 4 490,134 72.555 208,636 390.205 1174.896 99.643 100,131 -06.710 55.563.10 2006 2 449,166 78.971 199.875 393,190 198.010 101.569 109.242 77.820 5.97.940 2007 1 559.937 70.820 163.719 397.875 204.241 109.895 109.242 77.820 5.77.9406 2 538.323 163.719 397.875 204.241 109.895 109.739 7.88.88 6.336.130 2 538.323 105.571 20.538 215.149 401.126 221.933 110.573 111.448 -42.47 6.096.47 2 459.413 114.923 204.241 109.895 109.146 221.933 110.571 113.262 -49.846 6.756.941 2 50.413 77.170	-	1	472,785	62,068	124,510	385,932	174,056	91,005	97,540	-55,406	5,612,730	338,830	5,951,560
3 544,825 57,088 229,013 398,753 174,896 992,824 101,131 46,710 55,553 2006 1 438,432 52,194 142,646 391,663 196,010 99,096 102,300 49,255 5,810,028 2006 2 419,166 78,371 199,875 393,190 196,010 103,625 104,824 77,8255 5,999,800 2007 4 559,337 70,820 163,719 397,875 204,241 106,895 106,242 77,8255 5,771,682 2007 2 558,337 70,820 163,719 397,875 204,241 106,895 106,799,112 6,242,49 2007 2 558,232 76,559 215,149 401,128 221,363 111,571 113,529 498,546 6,986,407 6,986,417 6,986,477 6,986,477 6,986,477 6,986,476 6,986,476 6,986,476 6,986,476 6,986,476 6,986,476 6,997,41 11,971 112,068 4,886,46 6,976	_	2	497,055	63,496	199,875	387,329	174,056	91,821	98,746	-55,810	5,642,598	328,022	5,970,620
Image: constraint of the second sec											5,478,108	347,985	5,826,093
2006 2. 419,166 76,371 199,875 393,190 186,010 101,820 170,885 590,990 2017 4 673,094 73,878 228,638 396,286 198,835 105,283 106,242 778,250 5,771,882 2007 2 538,283 83,741 222,780 399,493 228,241 108,985 106,243 78,256 5,394,73 2 558,282 77,559 215,149 401,128 221,363 111,945 44,227 5,398,477 4 512,702 87,556 191,462 402,772 221,363 111,945 44,227 5,398,465 6,575,591 2 455,413 114,949 204,454 402,772 211,630 111,843 465,72,691 6,575,591 2008 2 455,413 119,479 20,714 404,446 227,443 114,474 1113,303 486,66 6,575,691 2009 1 496,744 774,333 224,701 411,462 118,687	-	4	490,134	72,555	208,636	390,205	174,896	96,243	101,131	-66,710	5,526,310	328,511	5,854,820
2006 2. 419,166 76,371 199,875 393,190 186,010 101,820 170,885 590,990 2017 4 673,094 73,878 228,638 396,286 198,835 105,283 106,242 778,250 5,771,882 2007 2 538,283 83,741 222,780 399,493 228,241 108,985 106,243 78,256 5,394,73 2 558,282 77,559 215,149 401,128 221,363 111,945 44,227 5,398,477 4 512,702 87,556 191,462 402,772 221,363 111,945 44,227 5,398,465 6,575,591 2 455,413 114,949 204,454 402,772 211,630 111,843 465,72,691 6,575,591 2008 2 455,413 119,479 20,714 404,446 227,443 114,474 1113,303 486,66 6,575,691 2009 1 496,744 774,333 224,701 411,462 118,687	-	1	438 432	52 194	142 646	391 683	186 010	99,096	102 300	-69 250	5 810 928	335,863	6,146,791
2006 3 567/818 79.948 229.913 394.724 198.835 103.625 104.815 778.205 5.771.882 2007 1 559.937 70.820 163.719 397.875 202.421 106.995 107.399 .78.808 6.33.6183 2007 2 539.233 85.741 222.760 399.433 201.241 106.995 100.018 .79.612 6.247.290 3 566.232 76.559 191.462 401.126 221.363 110.845 110.803 494.247 10.8055 100.018 .79.612 6.247.494 2008 2 459.413 114.4933 20.464 401.126 227.443 111.471 113.529 -89.966 6.675.691 2008 2 459.413 114.993 20.464 49.8494 121.404 119.898 405.74.934 2009 1 497.44 74.393 224.701 411.430 248.934 121.404 119.8457 100.714 6.507.637 2 <												339,551	6,249,141
4 573,094 73,678 208,626 398,286 198,825 105,283 105,2												361,937	6,161,039
2007 2 538,293 33,741 222,700 399,493 204,241 109,895 109,895 109,895 109,895 109,895 109,895 109,895 111,848 44,257 6,096,417 4 512,702 87,556 111,491 401,126 221,363 111,971 112,653 482,245 6,289,040 2008 2 499,413 114,993 200,464 101,700 400,781 238,772 116,307 116,898 488,73 6,592,544 4 552,460 98,930 214,552 409,641 238,772 116,308 118,888 105,192 7,061,160 2 504,813 67,108 168,148 413,249 248,934 121,408 118,288 105,192 7,061,160 2 504,813 67,108 168,148 413,249 248,934 121,408 118,288 105,172 7,067,95 30,544 499,044 225,974 125,607 107,679 6,308,868 2010 1 423,372 156,6			573,094	73,678	208,636	396,286	189,835	105,263	106,242	-78,250	5,771,682	352,659	6,124,342
2007 2 538,293 83,741 222,700 399,493 204,241 (19,895 (19,895 (19,895 (19,895 (19,895 (19,895 (19,895 (19,895 (19,895 (11,848 (48,277 (221,363 (11,126) (11,26	-		EE0 027	70.820	162 710	207.975	204 244	106.006	107 200	70.000	6 226 492	492.602	6 949 975
2007 3. 568.222 76.559 215.149 401.126 221.363 110.553 111.446 442.27 6.098.010 2008 1 497.137 99.527 171.740 404.446 227.443 113.171 113.529 -88.966 6.675.691 2008 2 459.413 114.499 200.465 406.149 227.443 114.471 113.302 -88.966 6.673.834 2008 2 459.413 114.499 200.465 400.614 228.772 116.868 117.874 -90.714 6.507.691 2009 1 496.744 74.393 224.701 411.430 248.334 121.408 105.192 7.061.160 2009 3 534.023 110.666 214.223 415.097 259.974 123.524 118.867 107.679 6.893.268 2010 1 423.527 107.693 107.652 105.792 177.209 109.677 137.6548 2011 1 423.574 104.657 12	-											482,692 424,734	6,818,875 6,671,983
4 512,702 87.556 191,462 402,772 221,863 111,871 112,053 48.245 6,269,040 2008 2 459,113 114,993 200,495 406,149 227,443 113,171 113,352 48.986 6,575,691 2008 2 459,113 114,993 200,495 406,149 227,443 114,474 113,300 48.973 6,592,546 4 552,460 98,930 214,562 400,641 238,772 118,686 117,774 -90,714 6,592,549 2009 2 504,913 87,108 168,148 413,249 248,334 123,925 107,679 6,808,268 2 504,913 87,108 106,666 214,223 415,097 259,974 122,106 112,275 107,679 6,808,268 2010 2 504,122 156,607 174,508 415,974 418,871 240,061 127,458 111,257 7,207,689 2010 2 531,800 177,257												469,618	6,566,035
2008 2 459.413 114.993 200.495 400.149 227.43 114.474 113.930 +85.049 6,574.934 3 533.633 102.641 191.790 407.881 238.772 116.608 117.874 490.714 6,502.546 2009 2 504.913 87.108 168.148 413.249 248.934 121.408 118.285 1103.713 6,717.979 2009 2 504.913 87.108 168.148 413.249 248.934 123.924 118.867 1103.713 6,717.979 2009 3 534.029 110.966 214.223 415.077 259.974 126.196 123.725 100.967 7.376.548 2010 2 381.800 172.529 157.880 420.818 264.061 126.637 124.735 104.967 7.376.548 2010 2 381.800 172.529 157.880 427.720 128.44 227.898 117.271 720.1688 2011 2 579.198 <t< td=""><td></td><td></td><td></td><td></td><td></td><td></td><td></td><td></td><td></td><td></td><td>6,269,040</td><td>444,500</td><td>6,713,539</td></t<>											6,269,040	444,500	6,713,539
2008 2 499,413 114,993 200,495 400,149 227,434 114,474 113,930 +85,049 6,574,934 3 533,633 102,641 191,790 407,881 238,772 116,668 117,874 490,714 6,507,854 2009 1 498,744 74,393 224,701 411,430 248,934 121,408 118,285 1103,713 6,717,979 2009 2 504,913 87,108 186,148 413,249 248,934 123,924 118,887 1103,713 6,717,979 6,802,868 21 499,846 209,570 174,508 416,974 259,974 126,196 123,725 104,967 7,376,548 2010 2 381,800 172,529 157,880 420,818 264,061 126,637 124,735 104,967 7,376,548 2010 3 544,530 116,402 193,925 427,784 127,729 128,499 111,254 7,207,169 2011 546,666 144,903<	_												
2008 3 533,633 102,641 191,790 407,881 238,772 116,307 116,988 -98,873 6.592,546 4 552,460 98,930 214,562 409,641 233,772 118,867 105,192 7.061,160 2009 2 550,4913 87,108 168,148 413,249 249,934 121,406 118,288 -105,192 7.061,160 2 550,403 110,666 214,223 415,097 259,974 125,520 122,814 -107,679 6,308,288 2010 2 354,023 110,666 214,223 416,974 259,974 126,196 123,725 -107,679 6,308,288 2010 2 381,800 172,529 157,880 420,811 264,061 126,575 -104,967 7,376,548 2010 2 381,800 172,529 157,880 420,811 247,681 277,209 130,477 130,477 7,376,548 2011 540,566 144,903 196,431 426,809<	-											400,282	7,075,973
4 552,460 96,930 214,562 409,641 238,772 118,668 117,874 -90,714 6,507,637 2009 2 504,913 87,108 168,148 413,249 248,934 123,924 118,857 -105,192 7,061,160 2 504,913 87,108 168,148 413,249 248,934 123,924 118,857 -103,713 6,717,979 6,808,268 4 489,846 209,570 174,508 416,974 259,974 126,196 123,725 -107,593 7,040,920 2 381,800 172,529 157,880 420,818 264,061 126,637 124,735 -104,967 7,376,548 2 381,800 172,529 157,880 420,818 264,061 126,637 124,735 -104,967 7,376,548 2010 2 354,530 140,042 193,925 422,784 277,209 128,844 129,798 117,291 7,201,166 2011 540,666 144,903 196,41 <td< td=""><td></td><td></td><td></td><td></td><td></td><td></td><td></td><td></td><td></td><td></td><td></td><td>428,583</td><td>7,003,517</td></td<>												428,583	7,003,517
1 498,744 74,333 224,701 411,430 248,934 121,408 118,288 105,192 7,061,160 2009 2 504,913 87,108 168,148 413,249 248,934 123,924 118,528 100,5192 7,061,160 2 504,913 87,108 168,148 413,249 248,934 123,924 118,527 102,713 6,717,979 6,808,268 4 489,846 209,770 174,508 416,974 259,974 125,696 124,735 -104,967 7,376,548 2010 2 381,800 172,529 157,808 420,811 227,029 128,834 129,798 -117,291 7,201,166 3 544,530 140,402 193,925 422,784 277,209 130,767 130,474 -124,354 7,655,692 2011 2 576,198 181,417 188,930 428,867 280,400 133,492 -130,971 7,96,733 2011 2 556,127 166,149 273,320<	-											611,892 469,068	7,204,437 6,976,705
2009 2 504,913 87,108 188,148 413,249 248,934 123,924 118,857 103,713 6,717,979 3 534,029 110,666 214,223 416,974 259,974 125,520 122,814 -107,679 6,608,266 1 423,272 156,052 186,784 418,874 259,974 126,196 123,725 -104,967 7,375,549 2010 2 381,800 172,529 157,880 420,818 264,061 126,637 124,735 -104,967 7,375,549 2010 3 544,530 140,402 193,925 422,784 277,209 128,834 129,798 -111,254 7,207,699 2011 2 579,198 181,417 189,900 424,781 277,209 130,767 130,971 7,997,914 2 579,198 181,417 189,300 428,807 280,400 133,986 -130,971 7,997,914 2 551,513 165,4271 233,716 430,955 291,29	-		332,400	30,350	214,502	403,041	230,772	110,000	117,074	-30,714	0,007,007	403,000	0,370,703
2009 3 534.029 110.666 214.223 415.097 259.974 125.520 122.814 107.679 8.008.268 2010 1 423.272 156.052 186.784 418.981 264.061 126.637 124.735 104.967 7.040.320 2010 2 381.800 172.529 157.880 420.818 264.061 127.458 125.809 111.1254 7.207.689 2 381.800 177.2529 157.880 420.818 264.061 127.458 129.788 117.291 7.201.166 3 544.530 140.402 193.925 422.784 277.209 133.0767 130.474 124.354 7.695.602 2011 2 579.198 181.417 188.930 428.667 280.400 133.000 133.432 139.347 7.937.014 2 579.198 163.477 233.716 430.955 291.292 135.779 137.169 140.937 5.926.77 2012 2 581.513 186.949		1	498,744	74,393	224,701	411,430	248,934	121,408	118,288	-105,192	7,061,160	493,993	7,555,153
3 554,029 110,666 214,223 416,097 259,974 125,520 122,814 -107,679 6,608,268 2010 1 423,272 156,052 186,784 416,974 259,974 126,196 123,725 -107,579 6,709,290 2010 1 423,272 156,052 186,784 418,881 264,061 126,637 124,735 -104,967 7,376,548 2 331,800 172,529 157,880 420,018 264,061 126,637 124,735 -104,967 7,376,540 3 544,530 140,402 193,925 422,784 277,209 128,834 129,798 -117,291 7,201,166 4 576,007 156,627 310,677 424,781 277,209 128,194 -103,767 130,071 7,996,733 2011 2 579,198 181,417 188,930 428,667 280,400 133,000 133,432 -138,747 7,937,014 2011 3 561,429 163,477 233,	-										6,717,979	494,266	7,212,245
2010 1 423,272 156,052 186,784 418,881 264,061 126,637 124,735 -104,967 2010 3 544,530 140,402 193,925 422,784 277,209 128,834 129,798 -117,291 7,201,689 3 544,530 140,402 193,925 422,784 277,209 128,834 129,798 -117,291 7,201,166 4 576,607 156,827 310,579 424,781 277,209 128,834 129,798 -117,291 7,201,166 2 576,607 156,827 310,579 424,781 277,209 130,0767 130,474 -124,354 7,655,602 2 579,198 181,417 188,930 428,867 280,400 133,030 133,432 -139,347 7,997,077 4 550,271 166,149 273,320 433,075 291,292 140,326 138,014 -144,759 7,927,872 2012 2 581,513 156,866 234,700 437,409 29	-											581,218	7,389,486
2010 2 381,800 172,529 157,880 420,818 264,061 127,458 125,809 -111,254 7,207,689 3 544,530 140,402 133,925 422,784 277,209 128,834 129,798 -117,291 7,201,166 4 576,607 156,827 310,579 422,784 277,209 130,677 130,474 -124,354 7,655,602 2011 540,666 144,903 196,431 426,867 280,400 131,988 131,956 -130,971 7,967,733,7014 3 561,429 163,477 233,716 430,955 291,292 140,326 138,014 -144,1759 7,927,872 4 550,271 166,149 273,320 433,075 291,292 140,326 138,014 -144,759 7,927,872 2012 1 597,903 146,312 266,880 435,226 296,509 145,063 139,816 -138,332 8,556,627 2012 2 581,513 185,896 234,700	-	4	489,846	209,570	174,508	416,974	259,974	126,196	123,725	-107,593	7,040,920	583,915	7,624,835
2010 2 331,800 172,529 157,880 420,818 264,061 127,458 125,809 -111,254 7,207,689 3 544,530 140,402 133,925 422,784 277,209 128,834 129,798 117,291 7,201,166 4 576,607 156,827 310,579 422,784 277,209 130,767 130,474 124,356 7,655,602 2011 540,666 144,903 196,431 426,869 280,400 131,988 131,956 130,771 7,996,733 2011 559,198 181,417 188,930 428,867 280,400 133,432 133,432 139,347 7,937,014 3 561,429 163,477 233,716 430,955 291,292 140,326 138,014 144,159 7,927,872 2012 1 597,903 146,312 268,880 435,226 296,509 145,063 139,816 138,332 8,556,627 2012 581,513 185,896 234,700 437,409	-	1	423.272	156.052	186.784	418.881	264.061	126.637	124.735	-104.967	7.376.548	556,892	7,933,440
2010 3 544,530 140,402 193,925 422,784 277,209 128,834 129,798 -117,291 7,201,166 4 576,607 156,827 310,579 424,781 277,209 130,677 130,474 -124,354 7,655,602 2011	-										7,207,689	536,593	7,744,282
Image: space											7,201,166	561,961	7,763,128
2011 2 579,198 181,417 188,930 428,867 280,400 133,000 133,432 -139,347 7,937,014 3 561,429 163,477 233,716 430,955 291,292 135,779 137,169 146,199 7,812,017 4 550,271 166,149 273,320 433,075 291,292 135,779 137,169 146,199 7,812,017 4 550,271 166,149 273,320 433,075 291,292 140,326 138,014 -144,759 7,2872 4 597,903 146,312 268,880 435,226 296,509 145,063 139,816 -138,332 8,556,627 2012 2 581,513 185,896 234,700 437,409 296,509 149,080 141,317 -140,375 8,236,727 3 647,223 172,470 315,767 439,623 317,541 155,866 147,419 -143,552 8,326,690 2013 1 657,594 181,801 336,203 444,14	-	4	576,607	156,827	310,579	424,781	277,209	130,767	130,474	-124,354	7,655,602	579,052	8,234,654
2011 2 579,198 181,417 188,930 428,867 280,400 133,000 133,432 -139,347 7,937,014 3 561,429 163,477 233,716 430,955 291,292 135,779 137,169 146,199 7,812,017 4 550,271 166,149 273,320 433,075 291,292 135,779 137,169 146,199 7,812,017 4 550,271 166,149 273,320 433,075 291,292 140,326 138,014 -144,759 7,2872 4 597,903 146,312 268,880 435,226 296,509 145,063 139,816 -138,332 8,556,627 2012 2 581,513 185,896 234,700 437,409 296,509 149,080 141,317 -140,375 8,236,727 3 647,223 172,470 315,767 439,623 317,541 155,866 147,419 -143,552 8,326,690 2013 1 657,594 181,801 336,203 444,14	-	1	E 40 666	144.002	106 421	426 900	280.400	121 000	121.056	120.071	7 006 722	565 250	8,561,992
2011 3 561,429 163,477 233,716 430,955 291,292 135,779 137,169 -146,199 7,812,017 4 550,271 166,149 273,320 433,075 291,292 140,326 138,014 -144,759 7,927,872 2012 1 597,903 146,312 268,880 435,226 296,509 145,063 139,816 -138,332 8,556,627 2 581,513 185,896 234,700 437,409 296,509 149,080 141,317 -140,375 8,236,727 3 647,223 172,470 315,767 439,623 317,541 152,666 147,419 -143,953 8,300,582 4 608,821 113,176 285,024 441,868 311,709 158,970 149,239 -134,059 9,066,288 2013 1 657,594 181,801 336,203 444,146 311,709 158,970 149,239 -134,059 9,066,288 2014 1 657,594 181,801 36,2	-					+						565,259 599,403	8,536,418
4 550,271 166,149 273,320 433,075 291,292 140,326 138,014 -144,759 7,927,872 2012 1 597,903 146,312 286,880 435,226 296,509 145,063 139,816 -148,332 8,556,627 2 581,513 185,896 234,700 437,409 296,509 149,080 141,317 -140,375 8,236,727 3 647,223 172,470 315,767 439,623 317,541 152,866 147,419 -143,953 8,300,582 4 608,821 113,176 285,024 441,868 317,541 155,823 147,963 -145,522 8,326,690 2013 2 625,943 170,967 289,814 446,456 311,709 158,970 149,239 -134,059 9,066,288 2013 3 671,525 154,330 329,159 448,799 328,627 165,626 154,308 -146,643 8,83,673 2014 1 643,671 181,264 378,9												669,464	8,481,480
2012 2 581,513 185,896 234,700 437,409 296,509 149,080 141,317 -140,375 8,236,727 3 647,223 172,470 315,767 439,623 317,541 152,666 147,419 -143,953 8,300,582 4 608,821 113,176 285,024 441,868 317,541 155,823 147,963 -145,522 8,326,690 2013 1 657,594 181,801 336,203 444,146 311,709 158,970 149,239 -134,059 9,066,288 2013 2 625,943 170,967 289,814 446,456 311,709 158,970 149,239 -134,059 9,066,288 3 671,525 154,330 329,159 448,799 328,627 165,626 154,308 -146,843 8,83,673 3 671,525 154,330 329,159 448,799 328,627 165,626 154,308 -146,843 8,83,673 4 670,218 144,261 284,319 451										-144,759	7,927,872	671,536	8,599,407
2012 2 581,513 185,896 234,700 437,409 296,509 149,080 141,317 -140,375 8,236,727 3 647,223 172,470 315,767 439,623 317,541 152,666 147,419 -143,953 8,300,582 4 608,821 113,176 285,024 441,868 317,541 155,823 147,963 -145,522 8,306,582 2013 1 657,594 181,801 336,203 444,146 311,709 158,970 149,239 -134,059 9,066,288 2013 2 625,943 170,967 289,814 446,456 311,709 162,293 149,743 -137,170 8,688,730 3 671,525 154,330 329,159 448,799 328,627 165,626 154,308 -146,643 8,833,673 4 670,218 144,261 284,319 451,174 328,627 165,626 154,308 -146,843 8,833,673 2014 1 643,671 181,264 378,	-			 	 				+			+	
2012 3 647,223 172,470 315,767 439,623 317,541 152,666 147,419 -143,953 8,300,582 4 608,821 113,176 285,024 441,868 317,541 155,823 147,963 -145,522 8,326,690 2013 1 657,594 181,801 336,203 444,146 311,709 158,970 149,239 -134,059 9,066,288 2013 2 625,943 170,967 289,814 446,456 311,709 162,293 149,743 -137,170 8,688,730 3 671,525 154,330 329,159 448,799 326,627 165,626 154,308 -146,843 8,833,673 4 670,218 144,261 284,319 451,174 328,627 168,972 155,763 -150,507 9,084,355 2014 1 643,671 181,264 378,990 453,582 328,498 172,359 158,273 -146,662 9,818,622 2014 1 643,671 181,264	-						P				1	613,673	9,170,300
4 608,821 113,176 285,024 441,868 317,541 155,823 147,963 -145,522 8,326,690 2013 1 657,594 181,801 336,203 4441,46 56 511,709 158,970 149,239 -134,059 9,066,288 2013 2 625,943 170,967 289,814 446,456 311,709 162,293 149,743 -137,170 8,688,730 3 671,525 154,330 329,159 448,799 328,627 165,626 154,308 -146,843 8,833,673 4 670,218 144,261 284,319 451,174 328,627 168,972 155,763 -150,507 9,084,355 2014 643,671 181,264 378,990 453,582 328,498 172,579 158,273 -146,662 9,818,622 2014 643,671 181,264 378,990 453,582 328,498 175,742 158,773 -146,662 9,818,622 2014 643,671 181,264 378,990	-											598,140 650,259	8,834,867 8,950,840
1 657,594 181,801 336,203 444,146 311,709 158,970 149,239 -134,059 9,066,288 2013 2 657,594 181,801 336,203 444,146 311,709 158,970 149,239 -134,059 9,066,288 2 652,943 170,967 289,814 446,456 311,709 162,293 149,743 -137,170 8,688,730 3 671,525 154,330 329,159 448,799 328,627 166,261 154,308 -146,643 8,833,673 4 670,218 144,261 284,319 451,174 328,627 168,972 155,763 -150,507 9,084,355 2014 2 656,734 181,334 328,326 456,023 328,498 172,359 158,273 -146,662 9,818,622 2014 3 740,752 137,967 272,904 458,497 342,255 179,019 162,083 -160,018 9,320,934 4 687,025 152,365 333,398 4				1				T		P		653,761	8,980,451
2013 2 625,943 170,967 289,814 446,456 311,709 162,293 149,743 -137,170 8,688,730 3 671,525 154,330 329,159 448,799 328,627 165,626 154,308 -146,643 8,833,673 4 670,218 144,261 284,319 451,174 328,627 166,972 155,763 -150,507 9,084,355 2014 1 643,671 181,264 378,990 453,582 328,498 172,359 158,273 -146,662 9,818,622 2014 2 656,734 183,334 328,326 456,023 328,498 172,359 158,273 -146,662 9,818,622 2014 3 740,752 137,967 272,904 458,497 342,255 179,019 162,083 -160,018 9,320,934 4 687,025 152,365 333,398 461,005 342,255 182,190 165,032 -163,787 9,416,365 2015 1 637,878 187,326	-												
2013 3 671,525 154,330 329,159 448,799 328,627 165,626 154,308 -146,843 8,833,673 4 670,218 144,261 284,319 451,174 328,627 168,972 155,763 -150,507 9,084,355 2014 1 643,671 181,264 378,990 453,582 328,498 172,359 158,273 -146,662 9,818,622 2014 2 656,734 183,334 328,326 456,023 328,498 175,742 158,746 -153,091 9,580,547 3 740,752 137,967 272,904 458,497 342,255 179,019 162,083 -160,018 9,320,934 4 687,025 152,365 333,398 461,005 342,255 182,190 165,032 -163,787 9,416,365 4 687,025 152,365 333,398 461,005 342,255 182,190 165,032 -163,787 9,416,365 4 637,878 187,326 400,208 4											9,066,288	676,366	9,742,655
3 671,525 154,330 329,159 448,799 328,627 165,626 154,308 -146,643 8,833,673 4 670,218 144,261 284,319 451,174 328,627 165,626 154,308 -146,643 8,833,673 2014 1 643,671 181,264 378,990 453,582 328,498 172,359 158,273 -146,662 9,818,622 2014 2 656,734 183,334 328,326 456,023 328,498 172,359 158,273 -146,662 9,818,622 2014 3 740,752 137,967 272,904 458,497 342,255 179,019 162,083 -160,018 9,320,934 4 687,025 152,365 333,398 461,005 342,255 182,190 165,032 -163,787 9,416,365 2015 1 637,878 187,326 400,208 463,547 352,761 184,432 166,351 -165,701 10,496,063 2015 2 658,024 205,13												665,347	9,354,078
1 643,671 181,264 378,990 453,582 328,498 172,359 158,273 -146,662 9,818,622 2014 2 656,734 183,334 328,326 456,023 328,498 172,359 158,273 -146,662 9,818,622 2014 2 656,734 183,334 328,326 456,023 328,498 172,359 158,273 -146,602 9,818,622 3 740,752 137,967 272,904 458,497 342,255 179,019 162,083 -160,018 9,320,934 4 687,025 152,365 333,398 461,005 342,255 182,190 165,032 -163,787 9,416,365 7 1 637,878 187,326 400,208 463,547 352,761 182,415 166,351 -165,701 10,496,063 2015 2 658,024 205,137 355,510 466,123 352,761 184,382 167,855 -159,361 10,496,063 3 772,040 143,569 284,9												766,338 765,448	9,600,011 9,849,803
2014 2 656,734 183,334 328,326 456,023 328,498 175,742 158,746 -153,091 9,580,547 3 740,752 137,967 272,904 458,497 342,255 179,019 162,083 -160,018 9,320,934 4 687,025 152,365 333,398 461,005 342,255 182,190 166,032 -163,787 9,416,365	-		070,210	144,201	204,313	431,174	320,027	100,372	133,703	-130,307	3,004,333	703,440	3,043,003
2014 2 656,734 183,334 328,326 456,023 328,498 175,742 158,746 -153,091 9,580,547 3 740,752 137,967 272,904 458,497 342,255 179,019 162,083 -160,018 9,320,934 4 687,025 152,365 333,398 461,005 342,255 182,190 166,032 -163,787 9,416,365	-	1	643,671	181,264	378,990	453,582	328,498	172,359	158,273	-146,662	9,818,622	731,260	10,549,882
2014 3 740,752 137,967 272,904 458,497 342,255 179,019 162,083 -160,018 9,320,934 4 687,025 152,365 333,398 461,005 342,255 182,190 165,032 -163,787 9,416,365 1 637,878 187,326 400,208 463,547 352,761 182,415 166,351 -165,701 10,496,063 2015 2 658,024 205,137 355,510 466,123 352,761 184,382 167,855 -159,361 10,188,013 3 772,040 143,569 284,905 468,733 360,186 186,641 173,556 -171,840 9,915,699			656,734	183,334	328,326	456,023	328,498	175,742	158,746	-153,091	9,580,547	726,799	10,307,346
1 637,878 187,326 400,208 463,547 352,761 182,415 166,351 -165,701 10,496,063 2015 2 658,024 205,137 355,510 466,123 352,761 184,382 167,855 -159,361 10,168,013 3 772,040 143,569 284,905 468,733 360,186 186,641 173,556 -171,840 9,915,699											9,320,934	833,188	10,154,122
2 658,024 205,137 355,510 466,123 352,761 184,382 167,855 -159,361 10,168,013 3 772,040 143,569 284,905 468,733 360,186 186,641 173,556 -171,840 9,915,699	-	4	687,025	152,365	333,398	461,005	342,255	182,190	165,032	-163,787	9,416,365	802,691	10,219,056
2 658,024 205,137 355,510 466,123 352,761 184,382 167,855 -159,361 10,168,013 3 772,040 143,569 284,905 468,733 360,186 186,641 173,556 -171,840 9,915,699	-	1	637,878	187,326	400,208	463,547	352,761	182,415	166,351	-165,701	10,496,063	745,562	11,241,625
2015 <u>3 772,040 143,569 284,905 468,733 360,186 186,641 173,556 -171,840 9,915,699</u>											10,168,013	805,992	10,974,005
	-	3	772,040	143,569	284,905	468,733	360,186	186,641	173,556	-171,840	9,915,699	930,480	10,846,179
4 760,131 103,024 304,036 477,078 300,160 105,131 173,001 4193,018 10,127,113	-	4	786,191	163,524	334,938	471,378	360,186	189,191	175,061	-199,618	10,127,115	909,816	11,036,931
1 787,672 198,652 389,688 474,058 383,209 192,135 176,907 -196,847 11,190,922	-	1	787 672	198.652	389 688	474.058	383 200	192 135	176 907	-196 847	11,190,922	818,502	12,009,423
2 774 643 217 185 366 807 476 772 383 200 104 051 178 500 -204 000 11 000 778											11,009,778	896,548	11,906,326
2016 2 7750.203 149,873 308,411 479,522 387,328 196,805 185,503 -205,948 10,589,721												1,009,218	11,598,939
	-	1					P			+	10,726,548	932,147	11,658,695
	-		754 405			405.400	400.447		100.400	400.001	14.000.045	L 055 001	40.005.405
2017 1 754,487 202,380 393,978 485,128 403,147 204,348 188,190 -193,224 11,839,818			/54,48/	202,380	393,978	485,128	403,147	204,348	188,190	-193,224	11,839,818	855,621	12,695,438

Gross domestic product by activit

Year	Quar-ter	Agriculture	Mining and quarrying	Manufac- turing	Electricity	Water	Construc- tion	Trade and Repair	Accommodation & restaurant	Transport and storage	Information and communication	Financial & insurance
2006		2.4	-13.7	8.4	-8.7	2.2	19.2	9.4	3.4	9.1	4.5	19.1
2007		2.4	9.2	11.5	18.7	-7.3	13.1	12.9	4.5	2.0	17.7	21.7
2008		7.5	-9.8	11.4	8.1	2.3	9.7	6.5	3.3	1.8	11.9	18.8
2009		5.1	18.7	4.7	4.3	4.6	-3.8	2.7	1.0	6.9	26.6	18.4
2010		2.7	7.3	8.9	13.4	2.2	10.3	10.0	3.7	10.7	24.4	12.6
2011		3.5	6.3	6.9	-4.3	-1.2	22.9	11.3	4.1	4.4	8.6	14.8
2012 2013		3.2	6.7 3.9	4.1 6.5	3.3 13.0	2.8	3.2 14.6	3.8	6.7	4.2 12.2	22.2 13.3	5.1 6.2
2013		3.2 3.4	9.4	6.8	9.3	2.7 3.7	14.0	4.5 10.0	2.8 2.2	12.2	8.0	10.8
2014		2.3	9.1	6.5	5.8	0.1	16.8	7.8	2.2	7.9	12.1	11.8
2016		2.1	11.5	7.8	8.5	4.3	13.0	6.7	3.7	11.8	13.0	10.7
	1	2.0	-13.8	11.0	-6.0	-0.9	4.0	8.4	2.8	18.8	3.9	31.9
2006	2	2.1	-11.9	5.7	-7.2	3.9	44.3	9.6	3.3	11.7	3.0	20.6
2000	3	1.1	-11.6	8.2	-7.5	3.2	32.5	11.0	3.2	5.1	3.5	13.9
	4	4.2	-17.2	9.0	-13.6	2.4	-1.0	8.9	4.4	2.4	7.5	13.4
	1	1.4	7.4	9.0	13.0	-5.6	33.5	14.3	3.3	-4.5	16.3	22.4
2007	2	1.3	1.3	11.0	22.3	-9.7	-7.8	9.8	1.0	3.7	18.3	20.9
	3 4	3.8 3.6	12.9 15.3	<u>11.9</u> 14.1	18.3 21.4	-6.6 -7.0	-4.8 42.7	11.4 16.2	9.1 4.5	4.0 4.8	17.5 18.5	20.4
		3.0	15.3	14.1	21.4	-7.0	42.1	10.2	4.5	4.0	10.5	23.1
	1	8.6	-4.8	9.9	9.7	0.9	1.4	1.0	5.1	8.1	22.8	21.9
	2	7.6	-3.5	10.9	1.1	2.3	11.2	9.9	4.0	-2.4	18.0	19.2
2008	3	7.3	-10.5	15.2	7.0	1.5	43.8	7.6	1.1	-0.4	13.0	19.2
	4	6.3	-19.1	9.6	14.2	4.5	-13.2	7.7	3.2	2.4	-2.9	15.3
	1	5.8	10.8	6.0	2.9	7.3	-1.2	6.1	-0.5	4.9	28.0	20.1
2009	2	5.1	3.1	1.5	7.0	5.7	-16.9	-2.4	-0.2	7.1	23.8	20.3
2000	3	5.5	22.1	5.1	7.3	3.6	-19.1	3.6	2.3	3.5	24.3	16.5
	4	3.8	39.8	6.0	0.4	1.8	28.4	3.6	2.3	12.1	30.8	16.8
	1	3.2	6.2	11.4	7.3	-0.8	-2.2	7.8	3.0	11.8	20.8	6.8
2010	2	3.1	22.2	10.1	13.9	3.9	36.3	12.6	4.8	4.5	14.3	12.7
	3 4	1.6 2.6	0.5 3.0	8.7 5.9	18.8 13.3	3.2 2.4	10.3 3.3	7.7 11.9	4.0 3.0	12.6 13.6	16.6 46.2	14.7 15.9
		2.0			10.0	2.4		11.3	5.0	13.0	40.2	10.0
	1	3.1	10.6	6.0	4.6	-1.2	33.5	9.7	3.7	10.5	-0.7	20.1
2011	2	3.0	3.7	10.2	0.0	-2.3	21.3	12.6	4.6	9.0	11.1	18.1
2011	3	4.4	9.6	4.6	-14.4	-2.7	22.3	12.7	3.9	13.3	16.9	13.9
	4	3.6	1.7	7.3	-5.8	1.2	17.0	10.2	4.4	-12.6	7.2	8.2
	1	3.5	7.5	3.6	-6.3	2.6	7.5	9.2	4.3	4.3	34.6	5.7
2012	2	3.4	7.8	3.6	-1.5	2.8	-6.9	3.8	3.8	4.2	21.5	2.9
	3	3.0	4.3	3.7	12.5	5.6	3.7	1.4	9.7	-0.3	23.5	4.5
	4	3.0	7.2	5.5	8.7	0.3	8.1	1.1	8.6	9.2	12.5	7.5
	1	3.6	-6.3	4.5	16.0	1.1	7.9	1.9	6.6	12.4	26	5.0
	2	3.6 2.8	-6.3 3.4	4.5 6.0	16.0	0.9	7.8 13.0	4.3	3.6	-3.0	2.6 17.9	5.9 4.0
2013	3	<u>2.0</u> 1.9	3.4	10.4	14.2	-6.9	15.0	4.3 6.7	-0.4	- <u>3.0</u> 19.3	8.4	4.0 6.8
	4	4.3	14.6	4.9	10.0	15.7	10.0	5.1	1.9	19.1	23.7	7.9
					,							
	1	3.7	19.7	8.2	17.5	0.7	21.4	10.6	3.4	14.7	17.1	11.2
2014	2	4.5	6.4	10.1	-1.4	5.1	37.5	12.3	3.0	9.6	18.4	14.2
2014	3	4.3	5.2	6.3	13.2	12.7	-0.7	12.6	0.2	13.2	12.9	10.1
	4	0.9	7.6	3.0	8.6	-2.3	5.2	4.6	2.5	11.7	-11.4	8.0
	1	1.3	0.6	9.9	10.6	7.6	23.2	7.3	-1.0	14.5	12.8	11.5
2015	2	0.6	11.2	5.2	18.9	-3.9	13.2	9.5	1.0	9.4	11.8	10.1
	3	3.0	8.0	2.1	-1.1	0.1	17.6	5.6	6.2	6.7	13.4	12.9
	4	5.1	15.7	9.5	-2.5	-2.7	13.8	8.8	2.6	1.4	10.2	12.7
	1	0.7	6.5	7 /		2.5		5.0	1.0	7.0	12.0	10.5
	1	2.7	6.5 13.4	7.4	4.4	-2.5	8.9 11.1	5.8	-1.3	7.9	13.3	13.5 12.4
2016	2 3	2.6 1.9	13.4 10.4	9.1 4.5	5.0 9.5	4.3 14.5	20.6	5.2 5.9	2.5 5.5	30.6 10.2	11.6 13.8	12.4 7.4
	4	1.9	10.4	4.5	9.5	0.6	12.0	9.9	7.6	2.3	13.8	9.7
	· · · · · · · · · · · · · · · · · · ·		14.0			0.0	L			2.0	10.0	
2017	1	2.6	35.3	7.8	4.4	2.0	8.4	6.8	3.0	4.1	13.8	8.

Year	007 prices – P Quar-ter	Public admi- nistration	Professional, Scientific & Technical act.	Administrative & Support services	Real estate	Education	Health	Other services	FISIM	All indust. at basic prices	Taxes on products	GDP at market prices
2006		-0.3	11.3	2.4	1.5	7.7	9.9	4.9	23.4	4.6	3.5	4.7
2007		9.1	12.1	2.1	1.6	13.2	7.0	5.4	11.7	7.1	31.0	8.5
2008		-6.3	30.6	-1.8	1.7	9.5	5.5	5.2	6.8	5.6	4.8	5.6
2009		-0.7	15.8	0.4	1.8	9.2	7.4	4.6	20.0	4.8	12.8	5.4
2010		-5.0	29.9	8.6	1.8	6.4	3.3	5.6	7.9	6.6	3.8	6.4
2011		15.9	4.8	5.1	1.9	5.6	5.3	5.8	22.6	7.6	12.1	7.9
2012		9.1	-5.8	23.8	2.0	7.4	11.4	6.6	1.2	5.5	0.4	5.1
2013		7.8	5.4	12.2	2.1	4.3	8.8	5.6	0.1	6.7	14.2	7.3
2014		3.9	0.5	6.0	2.2	4.8	8.1	5.8	9.7	6.9	7.7	7.0
2015		4.6	6.8	4.7	2.2	6.3	4.7	6.0	11.7	6.7	9.6	7.0
2016		6.7	6.3	2.1	2.3	8.1	5.2	6.8	16.3	6.9	7.8	7.0
	1	-7.3	-15.9	14.6	1.5	6.9	8.9	4.9	25.0	3.5	-0.9	3.3
0000	2	-15.7	23.4	0.0	1.5	6.9	10.6	4.8	27.0	4.7	3.5	4.7
2006	3	4.2	40.0	0.0	1.5	8.5	10.7	4.9	25.3	5.9	4.0	5.7
	4	16.9	1.5	0.0	1.6	8.5	9.4	5.1	17.3	4.4	7.4	4.6
	1	27.7	35.7	14.8	1.6	9.8	8.0	5.0	13.9	9.0	43.7	10.9
	2	28.4	6.9	11.5	1.6	9.8	7.2	4.4	12.3	5.7	25.1	6.8
2007	3	0.1	-4.2	-4.8	1.6	16.6	6.7	6.7	8.0	5.1	29.8	6.6
	4	-10.5	18.8	-8.2	1.6	16.6	6.4	5.5	12.8	8.6	26.0	9.6
	1	-11.2	40.5	4.9	1.7	11.4	5.8	5.7	12.8	5.4	-17.1	3.8
	2	-14.7	37.3	-10.0	1.7	11.4	5.1	5.5	6.8	5.2	0.9	5.0
2008	3	-6.1	34.1	-10.9	1.7	7.9	5.2	4.6	5.5	8.1	30.3	9.7
	4	7.8	13.0	12.1	1.7	7.9	6.0	5.2	2.8	3.8	5.5	3.9
	1	0.3	-25.3	30.8	1.7	9.4	7.3	4.2	18.2	5.8	23.4	6.8
	2	9.9	-24.2	-16.1	1.7	9.4	8.3	4.2	21.9	2.2	15.3	3.0
2009	3	0.1	7.8	11.7	1.7	8.9	7.9	5.0	21.3	3.3	-5.0	2.6
	4	-11.3	111.8	-18.7	1.8	8.9	6.3	5.0	18.6	8.2	24.5	9.3
	1	-15.1	109.8	-16.9	1.8	6.1	4.3	5.4	-0.2	4.5	12.7	5.0
	2	-24.4	98.1	-6.1	1.8	6.1	2.9	5.8	7.3	7.3	8.6	7.4
2010	3	2.0	26.9	-9.5	1.0	6.6	2.6	5.7	8.9	5.8	-3.3	5.1
	4	17.7	-25.2	78.0	1.9	6.6	3.6	5.5	15.6	8.7	-0.8	8.0
	1	27.7	-7.1	5.2	1.9	6.2	4.2	5.8	24.8	8.4	1.5	7.9
	2	51.7	5.2	19.7	1.9	6.2	4.3	6.1	25.3	10.1	1.0	10.2
2011	3	3.1	16.4	20.5	1.9	5.1	5.4	5.7	24.6	8.5	19.1	9.3
	4	-4.6	5.9	-12.0	2.0	5.1	7.3	5.8	16.4	3.6	16.0	4.4
	1	10.6	1.0	36.9	2.0	5.7	9.9	6.0	5.6	7.0	8.6	7.1
	2	0.4	2.5	24.2	2.0	5.7	12.1	5.9	0.7	3.8	-0.2	3.5
2012	3	15.3	5.5	35.1	2.0	9.0	12.4	7.5	-1.5	6.3	-2.9	5.5
	4	10.6	-31.9	4.3	2.0	9.0	11.0	7.2	0.5	5.0	-2.6	4.4
	1	10.0	24.3	25.0	2.0	5.1	9.6	6.7	-3.1	6.0	10.2	6.2
0040	2	7.6	-8.0	23.5	2.1	5.1	8.9	6.0	-2.3	5.5	11.2	5.9
2013	3	3.8	-10.5	4.2	2.1	3.5	8.5	4.7	2.0	6.4	17.9	7.3
	4	10.1	27.5	-0.2	2.1	3.5	8.4	5.3	3.4	9.1	17.1	9.7
	1	-2.1	-0.3	12.7	2.1	5.4	8.4	6.1	9.4	8.3	8.1	8.3
0044	2	4.9	7.2	13.3	2.1	5.4	8.3	6.0	11.6	10.3	9.2	10.2
2014	3	10.3	-10.6	-17.1	2.2	4.1	8.1	5.0	9.0	5.5	8.7	5.8
	4	2.5	5.6	17.3	2.2	4.1	7.8	6.0	8.8	3.7	4.9	3.7
		-0.9	3.3	5.6	2.2	7.4	5.8	5.1	13.0	6.9	2.0	6.6
2015	2	0.2	11.9	8.3	2.2	7.4	4.9	5.7	4.1	6.1	10.9	6.5
	3 4	4.2 14.4	4.1 7.3	4.4 0.5	2.2 2.3	5.2 5.2	4.3 3.8	7.1 6.1	7.4 21.9	6.4 7.5	11.7 13.3	6.8 8.0
	1	23.5	6.0	-2.6	2.3	8.6	5.3	6.3	18.8	6.6	9.8	6.8
2016	2	17.7	5.9	3.2	2.3	8.6	5.7	6.4	28.0	8.3	11.2	8.5
	3 4	-1.8 -7.7	4.4 8.9	8.3 1.5	2.3 2.3	7.5 7.5	5.4 4.5	6.9 7.7	19.8 1.8	6.8 5.9	8.5 2.5	6.9 5.6
2017	1	-4.2	1.9	1.1	2.3	5.2	6.4	6.4	-1.8	5.8	4.5	5.7

Gross domestic product by activity

Year 2005 2006 2007 2008 2009 2010 2011 2012 2013	Quar- ter	Agriculture 5,469,142	Mining and quarrying	Manufac- turing	Electricity	Water	Construc- tion	Trade and	Accommodation & restaurant	Transport	Information and	Financial &
2006 2007 2008 2009 2010 2011 2011		5,469,142					tion	Repair	a restaurant	and storage	communication	insurance
2006 2007 2008 2009 2010 2011 2012			608,738	1,394,164	204,034	233,555	1,333,651	1,994,580	347,654	1,219,996	470,010	452,109
2008 2009 2010 2011 2012		6,765,629	933,736	1,746,521	205,812	210,189	1,728,852	2,251,406	363,465	1.386.997	484,232	574,659
2009 2010 2011 2012		7,181,357	935,412	1,880,032	232,622	240,898	2,117,074	2,645,347	481,997	1,572,854	615,066	756,075
2010 2011 2012		9,432,725	991,017	2,283,594	306,628	247,646	2,871,523	3,193,697	559,793	1,969,499	722,548	959,279
2011 2012		11,407,717	1,073,019	2,597,316	354,862	264,520	2,728,799	3,744,883	680,669	2,320,841	912,732	1,178,853
2012		13,110,123	1,779,711	3,021,536	406,272	261,294	3,431,314	4,426,467	720,772	2,537,407	1,151,748	1,408,477
		15,488,232	2,688,584	4,031,541	303,444	247,825	4,755,231	5,571,372	733,958	2,728,970	1,244,894	1,772,783
2012		19,095,551	3,001,179	4,599,919	533,283	275,053	4,984,193	6,389,279	887,972	2,733,618	1,454,665	2,070,163
2013		22,129,214	2,986,466	4,575,334	546,670	325,969	7,674,179	7,271,716	902,810	2,986,347	1,624,384	2,308,705
2014		22,969,225	2,923,420	4,445,568	874,306	373,549	9,899,350	8,378,448	872,341	3,438,077	1,700,411	2,694,444
2015		26,346,673	3,659,599	4,768,917	898,681	392,557	12,374,188	9,714,665	957,268	3,864,482	1,809,897	3,254,440
2016		30,160,064	4,975,991	5,305,097	914,940	422,698	14,477,799	11,091,210	1,048,728	4,473,876	2,025,901	3,731,191
	1	1,568,382	137,611	321,574	46,605	59,500	309,475	502,401	86,653	271,386	104,601	93,436
	2	1,512,945	132,198	324,882	48,431	60,434	299,735	500,266	87,938	297,405	115,038	106,280
2005	3	1,212,908	152,007	321,902	50,334	61,912	352,202	486,564	92,332	363,547	122,055	121,825
	4	1,174,906	186,922	425,806	58,664	51,708	372,239	505,349	80,732	287,658	128,316	130,568
	1	1,906,625	194,626	432,815	48,456	48,151	346,231	572,558	70,426	328,804	118,823	130,468
	2	1,864,998	235,709	444,730	51,262	50,285	451,270	561,417	79,716	356,339	115,038	136,898
2006	3	1,461,006	259,984	375,736	54,178	54,245	514,464	548,664	91,795	382,786	122,055	148,910
	4	1,533,000	243,417	493,240	51,916	57,508	416,887	568,767	121,528	319,068	128,316	158,382
	1	1,981,562	165,959	458,405	54,920	51,869	503,365	666,317	115,765	335,345	132,767	171,865
	2	1,899,419	237,235	459,370	56,254	67,755	461,865	641,857	113,705	372,216	132,707	179,396
2007	3	1,595,350	253,031	379,586	59,052	62,233	529,443	654,696	133,124	447,348	161,948	193,220
	4	1,705,026	279,186	582,670	62,396	59,040	622,401	682,476	119,401	417,945	173,021	211,594
	1	2,544,187	245,004	538,457	78,707	61,579	643,434	724,575	127,567	397,493	169,559	221,442
	2	2,515,927	331,524	559,412	66,491	60,071	651,927	784,658	129,553	479,676	182,584	227,506
2008	3	2,115,044	229,814	614,942	75,688	61,369	923,238	815,380	149,047	528,032	190,050	247,839
	4	2,257,567	184,674	570,783	85,742	64,627	652,924	869,084	153,626	564,297	180,354	262,492
	1	2,885,112	283,678	606,207	82,573	67,184	651,916	911,078	162,614	565,357	218,106	277,615
2009	2	3,194,486	195,395	615,019	81,740	65,646	542,837	883,065	162,507	551,401	226,654	283,921
	3 4	2,607,936 2,720,183	345,101 248,845	702,979 673,111	87,761 102,789	66,130 65,560	721,563 812,483	957,363 993,376	177,755 177,793	566,436 637,646	237,030 230,942	302,084 315,232
	1	3,688,508	385,325	649,586	97,426	64,381	621,490	1,060,592	171,195	567,706	265,817	318,922
2010	2	3,529,472	430,175	759,502	102,360	66,170	728,984	1,061,513	169,340	610,424	263,897	340,541
	3 4	2,848,724 3,043,418	399,558 564,653	779,243 833,205	105,593 100,893	66,008 64,736	1,012,277 1,068,564	1,110,006 1,194,355	<u>191,747</u> 188,490	671,946 687,330	280,357 341,677	361,391 387,622
	1	4,109,953	541,086	785,550	86,766	60,594	1,068,836	1,273,515	182,599	630,804	269,111	403,129
2011	2	4,104,199	616,121	1,036,662	80,029	60,891	1,133,654	1,335,008	172,525	631,691	296,091	430,957
	3	3,454,534 3,819,546	857,802 673,574	1,078,726 1,130,603	67,321 69,328	61,799 64,541	1,266,892 1,285,848	1,423,586 1,539,263	187,799 191,035	738,672 727,804	324,428 355,265	462,727 475,971
		3,013,340	073,374	1,130,003	03,520	04,041	1,200,040	1,000,200	191,035	121,004	000,200	475,571
	1	5,084,420	900,251	1,070,138	110,098	61,948	1,169,192	1,558,698	201,269	669,819	345,860	489,413
2012	2	5,250,270	702,324	1,097,473	137,494	62,136	1,073,805	1,552,241	207,074	632,308	343,043	506,290
2012	3	4,221,459	788,478	1,251,167	139,565	72,282	1,335,869	1,592,284	239,910	626,466	383,634	526,527
	4	4,539,402	610,127	1,181,140	146,125	78,688	1,405,327	1,686,057	239,719	805,025	382,127	547,932
	1	6,396,452	686,052	932,648	143,513	74,545	1,271,990	1,757,265	232,019	635,365	350,868	550,785
	2	6,088,619	743,403	1,104,237	127,979	79,038	1,222,344	1,757,266	217,662	672,241	392,471	560,891
2013	3	4,744,070	769,922	1,329,387	126,781	77,823	2,481,113	1,862,777	217,038	654,646	407,773	584,957
	4	4,900,074	787,088	1,209,061	148,397	94,563	2,698,731	1,894,408	236,091	1,024,094	473,272	612,072
	1	6,442,103	724,689	894,357	223,998	84,828	2,492,280	2,105,778	223,049	813,130	397,127	633,574
	2	6,395,805	686,538	1,043,615	188,036	91,982	2,714,934	2,121,949	208,905	751,962	452,134	656,339
2014	3	4,961,536	736,880	1,201,476	222,440	94,480	2,715,942	2,113,869	218,287	808,337	441,100	683,166
	4	5,169,781	775,313	1,306,121	239,832	102,258	1,976,195	2,036,853	222,100	1,064,648	410,051	721,365
	1	7,261,273	698,111	1,028,493	277,998	98,130	2,823,121	2,354,860	223,886	972,490	422,728	773,185
	2	7,352,398	876,175	1,099,189	231,341	94,980	3,075,331	2,475,622	220,970	963,316	482,003	782,742
2015	3	5,839,686	909,537	1,228,398	208,465	99,461	3,076,473	2,476,725	254,005	1,007,610	486,070	840,949
	4	5,893,316	1,175,776	1,412,837	180,877	99,986	3,399,263	2,407,457	258,406	921,066	419,096	857,564
	1	0 225 55 4	1 174 000	940.000	207 600	06.946	2 422 500	2 659 744	205 200	1 225 572	404.070	045 450
	1	8,225,554	1,171,336	849,699	287,608	96,816	3,432,598	2,658,741	225,380	1,235,573	481,370	915,156
2016	2	8,544,744	1,170,537	1,278,344	219,567	101,996	3,555,921	2,796,907	228,562	1,023,667	530,537	923,175
	3	6,708,112	1,290,227	1,461,703	197,598	116,770	3,646,047	2,635,574	271,029	1,224,813	544,699	937,094
	4	6,681,654	1,343,891	1,715,352	210,168	107,116	3,843,233	2,999,989	323,757	989,823	469,295	955,766
2017	1	8,831,269	1,231,422	1,319,182	247,671	116,500	3,565,188	3,075,918	248,666	1,263,894	532,290	1,005,901

Current p	rices – Tshs	million										
Year	Quar- ter	Public admi- nistration	Professional, Scientific & Technical act.	Administrative & Support services	Real estate	Education	Health	Other services	FISIM	All indust. at basic prices	Taxes on products	GDP at market prices
2005		1,255,091	182,778	540,020	1,248,463	508,969	343,730	333,361	-187,399	17,952,646	1,160,184	19,112,830
2006		1,688,473	242,469	667,260	1,411,754	630,457	450,189	379,563	-315,995	21,805,668	1,449,761	23,298,435
2007		2,179,164	318,677	793,110	1,601,266	851,208	438,415	439,318	-331,002	24,948,888	1,821,544	26,770,432
2008		2,282,704	450,188	850,083	1,716,408	1,007,308	532,163	504,596	-289,027	30,592,371	2,172,568	32,764,940
2009		2,511,953	552,630	895,051	1,921,328	1,193,228	663,618	571,579	-327,342	35,246,256	2,480,568	37,726,824
2010		2,668,756	728,207	978,846	2,036,908	1,380,170	735,665	613,440	-376,200	41,020,912	2,815,106	43,836,018
2011 2012		3,338,192	813,502	1,098,620	2,277,778	1,463,767	820,894	679,441 782,239	-557,921 -638,332	49,501,106	3,261,475	52,762,581
2012		4,017,280 4,936,071	810,126 902,695	1,427,909 1,711,730	2,612,765	1,607,317 1,893,665	919,307 1,019,987	871,912	-867,157	57,563,488 66,472,842	3,870,726 4,480,385	61,434,214 70,953,227
2013		5,227,502	1,003,126	2,003,202	2,955,417	2,172,080	1,151,978	1,008,782	-826,396	73,825,896	6,453,585	80,279,481
2015		5,852,605	1,103,124	2,160,207	2,932,490	2,290,572	1,275,702	1,110,013	-1,037,814	81,918,101	7,116,789	89,034,891
2016	+	6,499,975	1,228,052	2,289,112	3,062,480	2,425,025	1,429,936	1,222,602	-1,082,044	94,018,648	8,041,972	102,060,620
	1	290,204	43,369	88,943	295,977	124,421	74,710	80,222	-39,390	4,460,081	257,292	4,717,373
2005	2	294,216	44,638	118,920	302,375	121,936	78,644	81,850	-41,300	4,486,830	268,529	4,755,359
2000	3	335,498	40,911	165,115	317,436	125,433	85,477	84,529	-48,780	4,443,207	312,747	4,755,954
	4	335,174	53,860	167,042	332,674	137,180	104,899	86,760	-57,930	4,562,527	321,617	4,884,144
	1	332,600	43,672	119,738	338,572	143,701	112,256	90,581	-68,462	5,310,644	341,839	5,652,483
2006	2	343,956	66,396 68,443	169,856	349,336	151,981	110,718	92,578	-76,408	5,556,074	374,953	5,931,027
	<u>3</u> 4	493,083 518,834	68,443 63,958	195,345	361,451	163,263	113,586	95,625 100,779	-84,217	5,420,403	362,059	5,782,461
		010,004	63,958	182,321	362,394	171,513	113,629	100,779	-86,908	5,518,548	370,910	5,889,458
	1	524,891	68,964	158,721	383,332	193,259	105,137	105,419	-86,170	6,091,693	444,970	6,536,663
0007	2	528,470	83,396	221,666	395,343	206,913	103,382	107,231	-83,060	6,199,747	409,767	6,609,514
2007	3	581,731	76,983	216,740	406,632	226,893	109,683	112,107	-81,703	6,118,095	480,419	6,598,515
	4	544,073	89,334	195,982	415,959	224,142	120,212	114,561	-80,068	6,539,353	486,388	7,025,740
	1	541,835	104,554	181,129	418,279	240,200	120,334	120,029	-76,381	7,401,982	445,133	7,847,115
2008	2	509,357	122,926	215,173	420,968	244,815	125,921	122,080	-68,875	7,681,694	515,233	8,196,927
	3	599,720	112,751	213,285	434,421	259,680	137,310	129,140	-70,144	7,766,607	599,945	8,366,552
	4	631,792	109,956	240,496	442,740	262,613	148,598	133,347	-73,626	7,742,088	612,258	8,354,346
	4	594.050	94.246	256 201	464 750	201 450	150.045	127.001	80.622	0.500.200	592 700	0 171 070
	2	584,050 610,640	84,246 99,063	256,201 191,380	461,753 470,142	281,456 290,536	152,845 163,604	137,001 138,981	-80,632 -79,435	8,588,360 8,687,583	582,709 539,308	9,171,070 9,226,891
2009	3	672,695	127,606	246,577	493,538	305,927	170,123	146,684	-83,090	8,852,200	648,172	9,500,372
	4	644,567	241,715	200,894	495,895	315,308	177,046	148,913	-84,185	9,118,112	710,379	9,828,492
			2.11,7.10	200,001	100,000	010,000				0,110,112		0,020,102
	1	575,230	180,131	214,830	501,035	328,812	176,322	149,163	-84,045	9,932,423	672,735	10,605,157
0040	2	529,871	200,041	182,706	502,071	338,011	177,604	151,014	-89,254	10,054,440	659,936	10,714,377
2010	3	756,983	164,066	223,964	510,241	355,821	184,790	156,708	-95,625	10,083,801	705,150	10,788,952
	4	806,673	183,969	357,346	523,560	357,526	196,949	156,555	-107,276	10,950,248	777,284	11,727,532
	1	774,400	172,448	231,532	543,161	360,557	199,786	160,244	-121,088	11,733,004	760,571	12,493,575
2011	2	849,135	222,155	230,153	569,668	357,325	201,766	164,645	-135,964	12,356,723	759,830	13,116,553
	3	849,321	206,148	290,252	578,516	369,459	205,527	174,407	-149,197	12,448,712	847,871	13,296,583
	4	865,335	212,750	346,682	586,433	376,425	213,815	180,145	-151,673	12,962,667	893,202	13,855,869
	1	959,753	190,846	346,460	638,891	379,124	227,770	187,021	-146,991	14,443,863	921,764	15,365,627
	2	940,859	243,369	304,331	646,816	381,661	231,375	191,532	-149,095	14,355,238	919,784	15,275,022
2012	3	1,071,373	226,772	404,779	657,129	416,568	229,189	201,417	-161,440	14,223,474	991,383	15,214,857
	4	1,045,295	149,139	372,339	669,929	429,965	230,973	202,270	-180,806	14,540,913	1,037,795	15,578,709
	1	1,191,449	249,348	455,328	673,486	443,882	254,125	213,629	-203,537	16,309,837	928,071	17,237,908
2013	2	1,185,435	238,061	403,349	679,344	454,692	258,091	214,809	-216,863	16,183,444	959,429	17,142,873
2010	3	1,287,722	214,482	457,378	660,747	492,619	254,437	220,335	-225,864	16,617,991	1,176,692	17,794,683
	4	1,271,465	200,804	395,674	658,571	502,471	253,334	223,138	-220,894	17,361,570	1,416,194	18,777,764
	+	4.040.000	000.000		700.070	501.050	077.056	000.000	005.005	40 774 055	4 500 000	00.000.075
	1	1,218,693	263,060	550,345	702,679	524,056	277,350	239,209	-205,923	18,771,057	1,529,222	20,300,279
2014	2	1,244,893 1,420,511	274,447 220,627	490,816 431,021	710,310 724,855	537,639 555,253	280,863	246,743 257,684	-200,833 -202,773	19,035,233 18,040,252	1,620,237	20,655,470 19,927,480
	4	1,343,406	220,627 244,992	531,021	817,574	555,132	286,857 306,908	257,684 265,146	-202,773 -216,867	18,040,252 17,979,354	1,887,228 1,416,898	19,927,480
	· · · · · · · · · · · · · · · · · · ·	1,010,400		001,020	0.1,014	000,102	000,000		2.0,007	,00,004	.,,	.0,000,202
	1	1,277,143	297,823	634,478	727,988	545,346	309,331	262,326	-242,604	20,512,282	1,715,065	22,227,347
2045	2	1,347,378	309,400	536,241	735,316	578,535	312,329	269,994	-246,829	21,237,580	1,790,205	23,027,785
2015	3	1,597,275	230,873	453,103	738,945	587,344	321,760	287,387	-265,065	20,319,862	1,765,567	22,085,429
	4	1,630,809	265,028	536,384	730,240	579,347	332,282	290,307	-283,317	19,848,377	1,845,952	21,694,330
	1	1,639,352	323,926	632,303	752,942	578,031	349,209	293,040	-279,700	23,774,028	2,008,922	25,782,950
2016	2	1,634,486	356,840	595,339	756,078	625,194	356,742	295,991	-274,708	24,733,537	1,851,608	26,585,145
2010	3	1,614,158	248,878	501,110	771,958	608,266	360,202	313,074	-265,350	23,205,550	2,261,996	25,467,546
	4	1,611,979	298,408	560,360	781,501	613,534	363,783	320,497	-262,286	22,305,534	1,919,446	24,224,979
					·		382,054					
2017	1	1,598,270	340,349	658,248	780,277	625,824		323,093	-262,589	25,883,427	2,352,987	28,236,413

Curren	t Prices p	rices –Percenta	ge									
Year	Quar- ter	Agriculture	Mining and quarrying	Manufac- turing	Electricity	Water	Construc- tion	Trade and Repair	Accommodation & restaurant	Transport and storage	Information and communication	Financial & insurance
2005		28.6	3.2	7.3	1.1	1.2	7.0	10.4	1.8	6.4	2.5	2.4
2006		29.1	4.0	7.5	0.9	0.9	7.4	9.7	1.6	6.0	2.1	2.5
2007		26.8	3.5	7.0	0.9	0.9	7.9	9.9	1.8	5.9	2.3	2.8
2008		28.8	3.0	7.0	0.9	0.8	8.8	9.7	1.7	6.0	2.2	2.9
2000		30.2			0.9	0.0		9.9	1.8	6.2		
			2.8	6.9			7.2				2.4	3.1
2010 2011		29.9	4.1	6.9	0.9	0.6	7.8	10.1	1.6	5.8	2.6	3.2
		29.4	5.1	7.6	0.6	0.5	9.0	10.6	1.4	5.2	2.4	3.4
2012		31.1	4.9	7.5	0.9	0.4	8.1	10.4	1.4	4.4	2.4	3.4
2013		31.2	4.2	6.4	0.8	0.5	10.8	10.2	1.3	4.2	2.3	3.3
2014		28.8	3.7	5.6	1.1	0.5	12.4	10.5	1.1	4.3	2.1	3.4
2015		29.0	4.0	5.2	1.0	0.4	13.6	10.7	1.1	4.3	2.0	3.6
2016		29.1	4.8	5.1	0.9	0.4	14.0	10.7	1.0	4.3	2.0	3.6
	1	33.2	2.9	6.8	1.0	1.3	6.6	10.7	1.8	5.8	2.2	2.0
2005	2	31.8	2.8	6.8	1.0	1.3	6.3	10.5	1.8	6.3	2.4	2.2
2005	3	25.5	3.2	6.8	1.1	1.3	7.4	10.2	1.9	7.6	2.6	2.6
	4	24.1	3.8	8.7	1.2	1.1	7.6	10.3	1.7	5.9	2.6	2.7
	1	22.7	3.4	77	0.9	0.9	61	10.1	1.2	5.8	2.1	2.2
		33.7		7.7			6.1		1.2		2.1	2.3
2006	2	31.4	4.0	7.5	0.9	0.8	7.6	9.5	1.3	6.0	1.9	2.3
	3	25.3	4.5	6.5	0.9	0.9	8.9	9.5	1.6	6.6	2.1	2.6
	4	26.0	4.1	8.4	0.9	1.0	7.1	9.7	2.1	5.4	2.2	2.7
	1	30.3	2.5	7.0	0.8	0.8	7.7	10.2	1.8	5.1	2.0	2.6
2007	2	28.7	3.6	7.0	0.9	1.0	7.0	9.7	1.7	5.6	2.2	2.7
2007	3	24.2	3.8	5.8	0.9	0.9	8.0	9.9	2.0	6.8	2.5	2.9
	4	24.3	4.0	8.3	0.9	0.8	8.9	9.7	1.7	5.9	2.5	3.0
	1	32.4	3.1	6.9	1.0	0.8	8.2	9.2	1.6	5.1	2.2	2.8
	2	30.7	4.0	6.8	0.8	0.7	8.0	9.6	1.6	5.9	2.2	2.8
2008	3	25.3	2.7	7.4	0.9	0.7	11.0	9.7	1.8	6.3	2.3	3.0
	4	23.3	2.2	6.8	1.0	0.8	7.8	10.4	1.8	6.8	2.2	3.1
	1	31.5	3.1	6.6	0.9	0.7	7.1	9.9	1.8	6.2	2.4	3.0
2009	2	34.6	2.1	6.7	0.9	0.7	5.9	9.6	1.8	6.0	2.5	3.1
2000	3	27.5	3.6	7.4	0.9	0.7	7.6	10.1	1.9	6.0	2.5	3.2
	4	27.7	2.5	6.8	1.0	0.7	8.3	10.1	1.8	6.5	2.3	3.2
	1	34.8	3.6	6.1	0.9	0.6	5.9	10.0	1.6	5.4	2.5	3.0
	2	32.9	4.0		1.0	0.6		9.9	1.6	5.7		
2010	3	26.4	4.0	7.1		0.6	6.8	9.9 10.3		6.2	2.5 2.6	3.2
	4	20.4	4.8	7.2 7.1	1.0 0.9	0.6	9.4 9.1	10.3	1.8 1.6	5.9	2.0	3.3 3.3
	1	32.9	4.3	6.3	0.7	0.5	8.6	10.2	1.5	5.0	2.2	3.2
2011	2	31.3	4.7	7.9	0.6	0.5	8.6	10.2	1.3	4.8	2.3	3.3
2011	3	26.0	6.5	8.1	0.5	0.5	9.5	10.7	1.4	5.6	2.4	3.5
	4	27.6	4.9	8.2	0.5	0.5	9.3	11.1	1.4	5.3	2.6	3.4
	1	33.1	5.9	7.0	0.7	0.4	7.6	10.1	1.3	4.4	2.3	3.2
	2	34.4	4.6	7.2	0.9	0.4	7.0	10.2	1.4	4.1	2.2	3.3
2012	3	27.7	5.2	8.2	0.9	0.5	8.8	10.5	1.6	4.1	2.5	3.5
	4	29.1	3.9	7.6	0.9	0.5	9.0	10.8	1.5	5.2	2.5	3.5
										37	2.0	
	2	37.1	4.0	5.4	0.8	0.4	7.4	10.2	1.3	5.7	2.0	3.2
2013	2	35.5	4.3	6.4	0.7	0.5	7.1	10.3	1.3	3.9	2.3	3.3
	3 4	26.7	4.3	7.5	0.7	0.4	13.9	10.5	1.2	3.7	2.3	3.3
	1	32.0	3.6	4.4	1.1	0.4	12.4	10.5	1.1	4.0	2.0	3.1
	2	31.2	3.3	5.1	0.9	0.4	13.2	10.3	1.0	3.7	2.2	3.2
2014	3	25.1	3.7	6.1	1.1	0.5	13.7	10.7	1.1	4.1	2.2	3.5
	4	26.8	4.0	6.8	1.2	0.5	10.2	10.6	1.2	5.5	2.1	3.7
	1	32.3	3.1	4.6	1.2	0.4	12.6	10.5	1.0	4.3	1.9	3.4
2015	2	31.6	3.8	4.7	1.0	0.4	13.2	10.6	0.9	4.1	2.1	3.4
	3	26.4	4.1	5.5	0.9	0.4	13.9	11.2	1.1	4.5	2.2	3.8
	4	25.7	5.1	6.2	0.8	0.4	14.8	10.5	1.1	4.0	1.8	3.7
	1	31.8	4.5	3.3	1.1	0.4	13.3	10.3	0.9	4.8	1.9	3.5
00/5	2	32.2	4.4	4.8	0.8	0.4	13.4	10.5	0.9	3.9	2.0	3.5
2016	3	26.4	5.1	5.7	0.8	0.5	14.3	10.4	1.1	4.8	2.1	3.7
	4	25.8	5.2	6.6	0.8	0.4	14.9	11.6	1.3	3.8	1.8	3.7
												3.6
2017	1	31.3	4.4	4.7	0.9	0.4	12.6	10.9	0.9	4.5	1.9	

	estic product l ces prices –Pe			
Year	Quar-ter	Public admi- nistration	Professional, Scientific & Technical act.	Administra & Support services
2005		6.6	1.0	

Year	rices prices –P Quar-ter	Public admi- nistration	Professional, Scientific & Technical act.	Administrative & Support services	Real estate	Education	Health	Other services	FISIM	All indust. at basic prices	Taxes on products	GDP at market prices
2005		6.6	1.0	2.8	6.5	2.7	1.8	1.7	-1.0	93.9	6.1	100.0
2006		7.2	1.0	2.9	6.1	2.7	1.9	1.6	-1.4	93.6	6.2	100.0
2007		8.1	1.2	3.0	6.0	3.2	1.6	1.6	-1.2	93.2	6.8	100.0
2008		7.0	1.4	2.6	5.2	3.1	1.6	1.5	-0.9	93.4	6.6	100.0
2009		6.7	1.5	2.4	5.1	3.2	1.8	1.5	-0.9	93.4	6.6	100.0
2010 2011		6.1	1.7	2.2	4.6	3.1	1.7	1.4	-0.9	93.6	6.4	100.0
2012		6.3 6.5	1.5 1.3	2.1 2.3	4.3 4.3	2.8 2.6	1.6 1.5	1.3 1.3	-1.1 -1.0	93.8 93.7	6.2 6.3	100.0 100.0
2012		7.0	1.3	2.3	4.5	2.0	1.5	1.3	-1.0	93.7	6.3	100.0
2014		6.5	1.2	2.5	3.7	2.7	1.4	1.3	-1.0	92.0	8.0	100.0
2015		6.6	1.2	2.4	3.3	2.6	1.4	1.2	-1.2	92.0	8.0	100.0
2016		6.4	1.2	2.2	3.0	2.4	1.4	1.2	-1.1	92.1	7.9	100.0
	1	6.2	0.9	1.9	6.3	2.6	1.6	1.7	-0.8	94.5	5.5	100.0
2005	2	6.2	0.9	2.5	6.4	2.6	1.7	1.7	-0.9	94.4	5.6	100.0
	3	7.1	0.9	3.5	6.7	2.6	1.8	1.8	-1.0	93.4	6.6	100.0
	4	6.9	1.1	3.4	6.8	2.8	2.1	1.8	-1.2	93.4	6.6	100.0
	1	5.9	0.8	2.1	6.0	2.5	2.0	1.6	-1.2	94.0	6.0	100.0
	2	5.8	1.1	2.9	5.9	2.5	1.9	1.6	-1.2	93.7	6.3	100.0
2006	3	8.5	1.2	3.4	6.3	2.8	2.0	1.0	-1.5	93.7	6.3	100.0
	4	8.8	1.1	3.1	6.2	2.9	1.9	1.7	-1.5	93.7	6.3	100.0
	1	8.0	1.1	2.4	5.9	3.0	1.6	1.6	-1.3	93.2	6.8	100.0
2007	2	8.0	1.3	3.4	6.0	3.1	1.6	1.6	-1.3	93.8	6.2	100.0
	3	8.8	1.2	3.3	6.2	3.4	1.7	1.7	-1.2	92.7	7.3	100.0
	4	7.7	1.3	2.8	5.9	3.2	1.7	1.6	-1.1	93.1	6.9	100.0
							4.5					400.0
	2	6.9 6.2	1.3 1.5	2.3 2.6	5.3	3.1 3.0	1.5 1.5	1.5 1.5	-1.0 -0.8	94.3 93.7	5.7 6.3	100.0 100.0
2008	3	7.2	1.3	2.0	5.1 5.2	3.0	1.5	1.5	-0.8	92.8	7.2	100.0
	4	7.6	1.3	2.9	5.3	3.1	1.8	1.6	-0.9	92.7	7.3	100.0
	·····	+			+							10010
	1	6.4	0.9	2.8	5.0	3.1	1.7	1.5	-0.9	93.6	6.4	100.0
2009	2	6.6	1.1	2.1	5.1	3.1	1.8	1.5	-0.9	94.2	5.8	100.0
2003	3	7.1	1.3	2.6	5.2	3.2	1.8	1.5	-0.9	93.2	6.8	100.0
	4	6.6	2.5	2.0	5.0	3.2	1.8	1.5	-0.9	92.8	7.2	100.0
								ļ				
	1	5.4	1.7	2.0	4.7	3.1	1.7	1.4	-0.8	93.7	6.3	100.0
2010	2	4.9	1.9	1.7	4.7	3.2	1.7	1.4	-0.8	93.8	6.2	100.0
	3	7.0	1.5 1.6	2.1 3.0	4.7 4.5	3.3 3.0	1.7 1.7	1.5 1.3	-0.9	93.5	6.5	100.0
		6.9	1.0	3.0	4.5	3.0	1.7	1.3	-0.9	93.4	6.6	100.0
	1	6.2	1.4	1.9	4.3	2.9	1.6	1.3	-1.0	93.9	6.1	100.0
0044	2	6.5	1.7	1.8	4.3	2.7	1.5	1.3	-1.0	94.2	5.8	100.0
2011	3	6.4	1.6	2.2	4.4	2.8	1.5	1.3	-1.1	93.6	6.4	100.0
	4	6.2	1.5	2.5	4.2	2.7	1.5	1.3	-1.1	93.6	6.4	100.0
	1	6.2	1.2	2.3	4.2	2.5	1.5	1.2	-1.0	94.0	6.0	100.0
2012	2	6.2	1.6	2.0	4.2	2.5	1.5	1.3	-1.0	94.0	6.0	100.0
	3	7.0	1.5	2.7	4.3	2.7	1.5	1.3	-1.1	93.5	6.5	100.0
	4	6.7	1.0	2.4	4.3	2.8	1.5	1.3	-1.2	93.3	6.7	100.0
	1	6.0	1.4	26	2.0	26	1.5	1.0	.1 0	04.6	5 /	100.0
	2	6.9 6.9	1.4	2.6 2.4	<u>3.9</u> 4.0	2.6 2.7	1.5 1.5	1.2 1.3	-1.2 -1.3	94.6 94.4	5.4 5.6	100.0 100.0
2013	3	7.2	1.4	2.4	4.0	2.7	1.5	1.3	-1.3	93.4	6.6	100.0
	4	6.8	1.1	2.0	3.5	2.0	1.4	1.2	-1.3	92.5	7.5	100.0
	1					[
	1	6.0	1.3	2.7	3.5	2.6	1.4	1.2	-1.0	92.5	7.5	100.0
2014	2	6.0	1.3	2.4	3.4	2.6	1.4	1.2	-1.0	92.2	7.8	100.0
2014	3	7.1	1.1	2.2	3.6	2.8	1.4	1.3	-1.0	90.5	9.5	100.0
	4	6.9	1.3	2.7	4.2	2.9	1.6	1.4	-1.1	92.7	7.3	100.0
	1	5.7	1.3	2.9	3.3	2.5	1.4	1.2	-1.1	92.3	7.7	100.0
2015	2	5.9	1.3	2.3	3.2	2.5	1.4	1.2	-1.1	92.2	7.8	100.0
	3	7.2	1.0	2.1	3.3	2.7	1.5	1.3	-1.2	92.0 91.5	8.0	100.0
	4	7.5	1.2	2.5	3.4	2.7	1.5	1.3	-1.3	91.5	8.5	100.0
	1	6.4	1.3	2.5	2.9	2.2	1.4	1.1	-1.1	92.2	7.8	100.0
	2	6.1	1.3	2.3	2.9	2.2	1.4	1.1	-1.0	92.2	7.0	100.0
2016	3	6.3	1.0	2.0	3.0	2.4	1.4	1.2	-1.0	91.1	8.9	100.0
	4	6.7	1.2	2.3	3.2	2.5	1.5	1.3	-1.1	92.1	7.9	100.0
2017	1	5.7	1.2	2.3	2.8	2.2	1.4	1.1	-0.9	91.7	8.3	100.0